

Swiss Financial Accounts 2012

SCHWEIZERISCHE NATIONALBANK BANQUE NATIONALE SUISSE BANCA NAZIONALE SVIZZERA BANCA NAZIUNALA SVIZRA SWISS NATIONAL BANK

Swiss Financial Accounts 2012

10th year

Contents

Page

5		Introduction
6 8 10 11 12 14		Notes on the results Households Non-financial corporations General government Financial corporations Rest of the world
A1 A3 A4 A8 A12 A16 A20 A24 A28 A32 A36 A40 A44 A48 A52 A56 A60 A60	1 2 3 4 5 6 7 8 9 10 11 12 13 14 15	TablesConventions and notesFinancial assets and liabilities by sectorNon-financial corporationsFinancial corporationsSwiss National BankCommercial banksInvestment fundsOther financial intermediariesInsurance corporations and pension fundsGeneral governmentCantonsMunicipalitiesSocial security fundsHouseholds and NPISHsTotal domestic
A64	16	Rest of the world
B1 B2 B2 B3 B4 B5 B5 B6 B7 B14 B14 B14 B14 B17	1 1.1 1.2 1.3 1.4 2 2.1 2.2 2.3 2.4 2.5 2.6 2.7 3	Notes on the methodology Methodological basis Classification of the financial accounts Breakdown by sector Breakdown by financial instrument Balancing items Information on data and methods of estimation General Changes from the previous year Data for the individual sectors Estimating currency holdings in the different sectors Compilation of liabilities in shares and other equity Entry method for structured products Statistical sources Additional literature

The Swiss financial accounts present the volume and breakdown of the financial assets and liabilities as well as the financial transactions of the institutional sectors of the economy (non-financial corporations, financial corporations, general government and households).

The financial accounts form part of Switzerland's system of national accounts and are the basis for a wide range of economic analyses. They supplement the data used by the Swiss National Bank (SNB) for monetary policy decisions and the analysis of financial system stability. The Swiss financial accounts are compiled by the SNB in collaboration with the Swiss Federal Statistical Office (SFSO). The European System of Accounts 2010 (ESA2010) was used as the methodological basis for the first time this year. The SFSO's System of National Accounts (SNA) – which reflect the real part of the Swiss economy – and the financial accounts of the EU countries are also being compiled based on the ESA2010 for the first time in 2014. The compatibility of the Swiss financial accounts with the SFSO's SNA and the financial accounts of the EU countries is thereby ensured.

The first part of this publication addresses the financial accounts for 2012. The second part presents them in tabular form. The third part is devoted to an explanation of the methodology used in drawing up the accounts. The changes which have been implemented as a consequence of the changeover to ESA2010 are described here, in section 2.2.

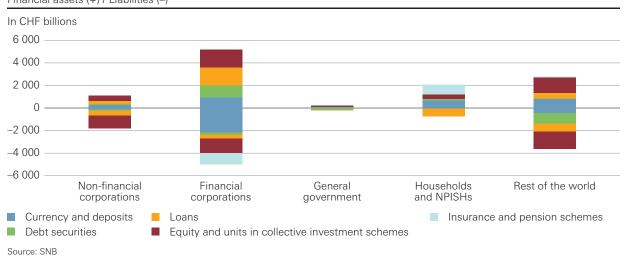
The tables in this publication cover the years 2008 to 2012. Data from 1999 are available online at www.snb.ch, *Statistics, Statistical publications, Swiss Financial Accounts*. For the households sector, more recent data from the financial accounts are published in the report on household wealth, and are supplemented by data on real estate assets (www.snb.ch, *Statistics, Statistical publications, Household Wealth*).

Notes on the results

In 2012, transactions conducted by the Swiss National Bank (SNB) once again had a significant impact on the Swiss financial accounts. The SNB carried out extensive foreign currency purchases to enforce the minimum exchange rate for the Swiss franc against the euro, which was set in September 2011. Consequently, the SNB's foreign currency investments and the level of sight deposits held at the SNB increased significantly. The minimum exchange rate meant that exchange rate movements did not strongly influence financial assets and liabilities. Domestic and foreign share prices rose substantially, however, and this was reflected, on the one hand, in greater financial assets for investors and, on the other, in an increase in the shares and other equity position on the liabilities side for corporations.

The structure of financial assets and liabilities in the different sectors (cf. chart 1 and table 1) was unaffected by the developments of 2012. Financial assets held by households considerably exceed liabilities. Claims against insurance and pension schemes make up the largest component of households' financial assets. For non-financial corporations, by contrast, liabilities are substantially higher than financial assets. These corporations use equity capital and borrowed capital to finance a high level of non-financial assets, which are not, however, included in the financial accounts. The financial assets and liabilities of general government (central government, cantons, municipalities and social security funds) are substantially lower than in the case of households and non-financial corporations. The financial corporations sector comprises the SNB, commercial banks, finance and asset management companies, insurance corporations and pension funds. Due to the fact that these institutions perform an intermediary role, stocks of financial assets and liabilities in this sector are higher than those of any other sector, while at the same time the difference between stocks of financial assets and those of liabilities is small. The level of financial assets and liabilities for the rest of the world is high; this is a reflection of the highly globalised nature of the Swiss economy. The following sections provide a more detailed breakdown of the financial assets and liabilities in the different sectors, and outline significant movements in the figures.

Chart 1



YEAR-END STOCKS OF FINANCIAL ASSETS AND LIABILITIES FOR 2012 Financial assets (+) / Liabilities (-)

Table 1

YEAR-END STOCKS OF FINANCIAL ASSETS AND LIABILITIES FOR 2012

In CHF billions

		Domestic s					
	Non- financial corpor- ations	Financial corpor- ations	General govern- ment	House- holds and NPISHs	Total		
Financial assets							
Monetary gold and SDRs		55		•	55	5	
Currency and deposits	258	938	38	672	1 905	779	
In Switzerland	256	521	38	655	1 471		
Abroad	2	416	0	16	434		
Debt securities	84	1 049	20	116	1 270	77	
Domestic issuers	29	256	10	48	343		
Foreign issuers	56	793	10	68	926		
Loans	265	1 615	28		1 908	477	
Domestic borrowers	8	1 150	27		1 185		
Foreign borrowers	257	465	1		723		
Shares and other equity	475	1 018	114	227	1 835	1 249	
Domestic issuers	58	182	110	166	516		
Foreign issuers	418	836	4	61	1 319		
Units in collective investment schemes	19	555	5	180	759	90	
Insurance and pension schemes	8	7		890	906	112	
Financial derivatives		77	0		77	67	
Structured products ¹	3	9	0	24	36	0	
Other accounts receivable	24		46		71		
Total	1 138	5 324	252	2 108	8 822	2 856	
Liabilities							
SDRs	-	5			5	4	
Currency and deposits	111	2 131	9		2 250	434	
Debt securities	87	197	136	0	421	926	
Loans	462	389	81	731	1 663	723	
Shares and other equity	1 115	650		0	1 764	1 319	
Units in collective investment schemes		633			633	216	
Insurance and pension schemes		1 009	9		1 018		
Financial derivatives		81	1		81	63	
Structured products ¹		0			0	36	
Other accounts payable			61	10	71		
Total	1 775	5 094	296	741	7 905	3 722	
Financial net worth	- 637	231	- 44	1 367	916	- 866	

1 Standardised debt certificates that combine the properties of two or more financial instruments, thus forming a new investment product (participation, yield enhancement and capital protection products). Structured finance products (asset-backed securities, collateralised debt obligations and similar products), for which the financing purpose or risk transfer is of central importance, are recorded as debt securities.

HOUSEHOLDS

In 2012, household wealth¹ increased significantly as a result of higher share prices and net investments by this sector in financial assets (net lending).

Household financial assets rose by CHF 97 billion to CHF 2,108 billion. Deposits with banks and PostFinance² continued to grow, rising by CHF 43 billion to CHF 672 billion. Debt securities and shares, by contrast, were sold. Stocks of debt securities thus declined by CHF 3 billion to CHF 116 billion. Capital gains resulting from higher share prices led to an increase in the market value of share holdings by CHF 13 billion to CHF 227 billion, despite sales totalling CHF 14 billion. The higher share prices also effected a rise in the value of units in collective investment schemes by CHF 13 billion to CHF 180 billion. Insurance and pension schemes, 80% of which are made up of pension entitlements, advanced by CHF 32 billion to CHF 890 billion. This was mainly attributable to pension fund contributions and the interest credited to retirement assets.

Household liabilities rose overall by CHF 28 billion to CHF 741 billion. The increase was based on higher mortgage loans, which rose from CHF 660 billion to CHF 688 billion. Mortgage loans account for about 90% of total household liabilities. Consumer loans (CHF 16 billion) and other loans (CHF 28 billion) remained stable.

In 2012, the financial net worth of households rose by CHF 69 billion to CHF 1,367 billion. Capital gains contributed to approximately two-thirds and net lending to approximately one-third of this increase.



FINANCIAL WEALTH OF HOUSEHOLDS AND NPISHS

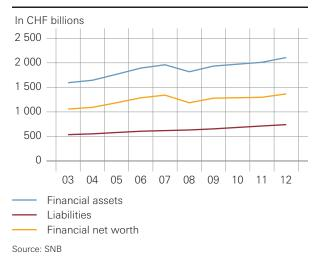
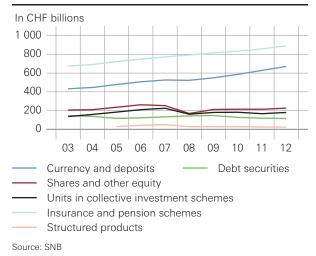


Chart 2b

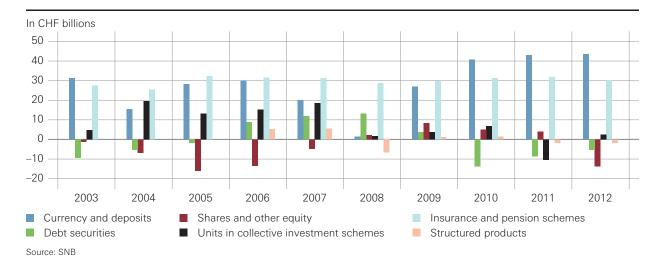
FINANCIAL ASSETS OF HOUSEHOLDS AND NPISHS, BY FINANCIAL INSTRUMENT



¹ Including non-profit organisations serving households (NPISHs) such as, for example, relief organisations, churches, trade unions, political parties and recreational clubs.

² PostFinance is still mentioned separately at this point as it is not yet included under the banks for the 2012 edition. PostFinance was granted a banking licence in June 2013; this will not be reflected in the accounts until the publication of the *Swiss Financial Accounts 2013*, when it will be included under commercial banks.

TRANSACTIONS OF HOUSEHOLDS AND NPISHS, BY FINANCIAL INSTRUMENT



NON-FINANCIAL CORPORATIONS

The financial assets of non-financial corporations rose by CHF 49 billion to CHF 1,138 billion. While deposits and participating interests rose considerably, investment in debt securities and portfolio investment in shares declined.

Deposits grew by CHF 43 billion to CHF 258 billion. Of this increase, CHF 13 billion can be accounted for by PostFinance,¹ which placed new customer deposits with the SNB and commercial banks. Deposits by other non-financial corporations rose by CHF 30 billion.

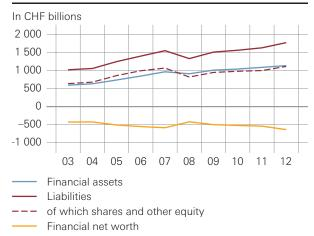
The significant growth in deposits was partly matched by sales of debt securities and shares. Debt securities held by non-financial corporations declined by CHF 12 billion to CHF 84 billion. In portfolio investment in shares, sales amounted to CHF 11 billion. However, capital gains due to stock exchange movements meant that share holdings receded by only CHF 3 billion to CHF 68 billion. The non-financial corporations invested in subsidiaries abroad, which was the major reason for an increase by CHF 18 billion to CHF 408 billion in the participating interests abroad.

Non-financial corporations' liabilities rose by CHF 144 billion to CHF 1,775 billion. Approximately three-quarters of this increase can be attributed to the higher levels of equity which are shown at market value in the financial accounts.

The deposits position on the liabilities side for non-financial corporations corresponds to the PostFinance customer deposits mentioned at the beginning of this section; this position was up by CHF 10 billion to CHF 111 billion. Domestic loans were up by CHF 13 billion to CHF 245 billion, and foreign loans increased by CHF 4 billion to CHF 217 billion. The high level of issuing activity by non-financial corporations led to a CHF 4 billion increase in liabilities in the form of debt securities, to CHF 87 billion. Shares and other equity increased by CHF 114 billion to CHF 1,115 billion, mainly as a result of higher stock exchange prices.

Chart 3

FINANCIAL WEALTH OF NON-FINANCIAL CORPORATIONS



Source: SNB

¹ In this issue of the *Swiss Financial Accounts*, PostFinance is still recorded under non-financial corporations. Although Swiss Post divested its PostFinance division in June 2013 to create PostFinance Ltd, with the latter receiving a banking licence, this will not be reflected in the accounts until the publication of the *Swiss Financial Accounts 2013*, when it will be included under financial corporations.

GENERAL GOVERNMENT

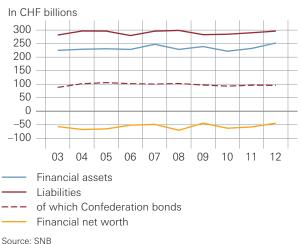
Movements in financial assets and liabilities for the general government sector were mainly due to valuation changes in assets as well as liquidity management by the Confederation.

Financial assets for the general government sector rose by CHF 20 billion to CHF 252 billion. Deposits were up by CHF 5 billion to CHF 38 billion. Most of this amount can be put down to deposits by the Confederation, which increased its liquid funds at the end of 2012 to pay back a mature bond at the beginning of 2013. Shares and other equity advanced by CHF 10 billion to CHF 114 billion. This was primarily attributable to the position entitled general government share in SNB equity capital,¹ which rose by CHF 5 billion to CHF 59 billion as a result of the SNB's annual profit for 2012 being greater than the profit distribution to the Confederation and the cantons in the spring of 2012. Furthermore, stock exchange developments left the Confederation with a capital gain on its participation in Swisscom.

General government liabilities rose by CHF 6 billion to CHF 296 billion. Liabilities from debt securities went up by CHF 4 billion to CHF 136 billion. This was attributable to bond issues by the cantons and the issuing of money market instruments by the Confederation to finance part of the increase in its liquid funds. General government loan liabilities grew by CHF 2 billion to CHF 81 billion.

Chart 4

FINANCIAL WEALTH OF GENERAL GOVERNMENT



The general government's share in SNB equity capital includes the provisions for reserve assets, the distribution reserve and the annual result

FINANCIAL CORPORATIONS

The financial corporations sector is made up of the following sub-sectors: central bank, commercial banks, investment funds, other financial intermediaries, and insurance corporations and pension funds. The investment funds sub-sector comprises the open collective investment schemes subject to the Collective Investments Schemes Act. The other financial intermediaries sub-sector mainly includes both of the Swiss mortgage bond institutions, the financial and holding companies of foreign groups whose activities in Switzerland are limited to management and treasury operations for the group, as well as investment foundations for investment in old-age benefit scheme tax-exempt institutions.

In 2012, the monetary policy measures of the SNB had a strong impact on the financial assets and liabilities of financial corporations, as was also the case in the two previous years. The SNB conducted extensive foreign currency purchases in 2012 to enforce the minimum exchange rate for the Swiss franc against the euro, which was set in September 2011. This was reflected in a considerable increase in financial assets in the form of deposits, debt securities and equity in the central bank sub-sector. Furthermore, sight deposits at the SNB also rose sharply.

Overall, financial corporations' financial assets rose by CHF 434 billion to CHF 5,324 billion. Looking at the individual financial instruments, the picture is as follows:

Financial corporations' financial assets from deposits expanded by CHF 133 billion to CHF 938 billion. The SNB's transferable deposits rose significantly in connection with the foreign currency purchases, by CHF 56 billion to CHF 86 billion. Its other deposits declined by CHF 17 billion to CHF 8 billion, however, as a result of the discontinuation of liquidity-providing repo transactions. Commercial banks' deposits grew by CHF 72 billion to CHF 674 billion. This was largely due to the rise in their sight deposits as a consequence of the measures taken by the SNB. Financial assets in the form of other financial intermediaries' deposits were up by CHF 17 billion to CHF 75 billion.

Financial assets in the form of loans increased by CHF 72 billion to CHF 1,615 billion. Loans by financial corporations to domestic borrowers went up by CHF 52 billion to CHF 1,150 billion. Domestic loans by commercial banks rose by CHF 46 billion to CHF 1,001 billion, while domestic loans by other financial inermediaries (mainly loans by mortgage bond institutions to commercial banks) climbed by CHF 6 billion to CHF 109 billion. Loans by financial corporations to foreign borrowers saw an increase by CHF 20 billion to CHF 465 billion. Chart 5a

DEPOSITS OF COMMERCIAL BANKS AND THE SNB

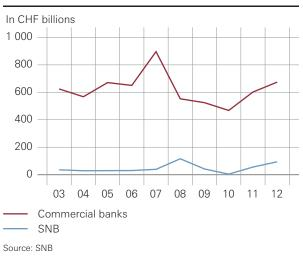
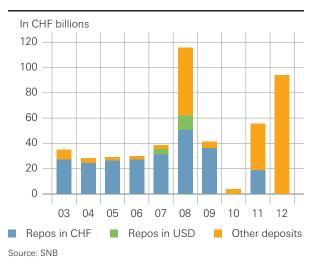


Chart 5b



DEPOSITS OF THE SNB, BY COMPONENT

Debt securities held by financial corporations were up by CHF 106 billion to CHF 1,049 billion. The SNB recorded a strong increase as a result of foreign currency purchases. Its debt securities grew by CHF 85 billion to CHF 301 billion. Debt securities held by investment funds were up by CHF 15 billion to CHF 268 billion, while those held by other financial intermediaries expanded by CHF 2 billion to CHF 53 billion.

Shares and other equity went up by CHF 90 billion to CHF 1,018 billion. Portfolio investment in shares rose by CHF 74 billion to CHF 417 billion. This was mainly attributable to stock exchange movements and share purchases by the SNB. The shares owned by the SNB grew by CHF 32 billion to CHF 52 billion. In addition, shares held by investment funds, other financial intermediaries as well as insurance corporations and pension funds all registered an increase, by CHF 23 billion to CHF 150 billion, by CHF 6 billion to CHF 81 billion, and by CHF 16 billion to CHF 108 billion, respectively. Participating interests of financial corporations advanced by CHF 16 billion to CHF 601 billion, due in particular to investments in foreign participating interests made by the insurance corporations and other financial intermediaries.

Units in collective investment schemes held by financial corporations rose by CHF 51 billion to CHF 555 billion. This was mainly a result of the increase by CHF 36 billion to CHF 420 billion in the insurance corporations and pension funds sub-sector.

Overall, financial corporations' liabilities expanded by CHF 394 billion to CHF 5,094 billion.

Liabilities from deposits advanced by CHF 260 billion to CHF 2,131 billion. Deposits with the SNB grew by CHF 163 billion to CHF 437 billion, which was largely due to the increase in sight deposits held by commercial banks and PostFinance already mentioned above. Commercial bank deposits went up by CHF 96 billion to CHF 1,693 billion. Deposits from customer business rose by CHF 123 billion to CHF 1,217 billion; however, in interbank business a decrease of CHF 27 billion to CHF 476 billion was recorded.

Financial corporations' liabilities arising from shortterm debt securities declined by CHF 16 billion to CHF 1 billion, largely due to the complete repayment of SNB Bills by the SNB. Liabilities in the form of long-term debt securities were up by CHF 9 billion to CHF 196 billion. This was attributable to the increase in bonds at mortgage bond institutions (up by CHF 7 billion) and at insurance corporations and pension funds (up by CHF 2 billion).

Financial corporations' liabilities in the form of loans expanded by CHF 24 billion to CHF 389 billion. Other financial intermediaries' loan liabilities were up by CHF 15 billion to CHF 284 billion, and those of commercial banks (loans by mortgage bond institutions) expanded by CHF 7 billion to CHF 82 billion.

The shares and other equity position was up by CHF 33 billion to CHF 650 billion as a result of stock exchange movements. Financial corporations' liabilities in the form of units in collective investment schemes advanced by CHF 63 billion to CHF 633 billion. Insurance and pension schemes rose by CHF 40 billion to CHF 1,009 billion.

Chart 5c

FINANCIAL ASSETS OF FINANCIAL CORPORATIONS, BY FINANCIAL INSTRUMENT

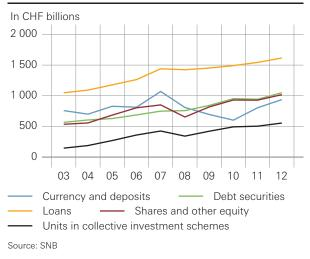
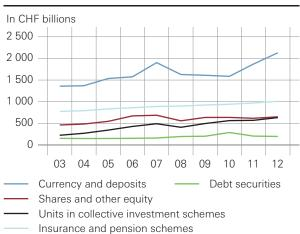


Chart 5d



LIABILITIES OF FINANCIAL CORPORATIONS, BY FINANCIAL INSTRUMENT

Source: SNB

REST OF THE WORLD

Total domestic claims against the rest of the world rose by CHF 217 billion to CHF 3,722 billion (Swiss financial assets are stated as liabilities of the rest of the world in the tables to the financial accounts and in chart 1). Developments in debt securities, portfolio investment in shares and in foreign participations were chiefly responsible for this increase. Debt securities of foreign borrowers rose by CHF 99 billion to CHF 926 billion, which was mainly attributable to SNB purchases. Portfolio investment in shares issued by foreign companies grew by CHF 56 billion to CHF 316 billion. This was mainly due to stock market developments and purchases by the SNB. Participating interests abroad rose by CHF 31 billion to CHF 1,003 billion, chiefly owing to investments by non-financial corporations, insurance corporations and other financial intermediaries.

Swiss liabilities with respect to the rest of the world went up by CHF 190 billion to CHF 2,856 billion. A key factor in this rise was the substantial increase in both portfolio investment in shares and deposits. Portfolio investment in domestic company shares by the rest of the world rose by CHF 94 billion to CHF 596 billion. Stock exchange movements made a considerable contribution to this increase; share purchases from abroad also had an impact. Deposits held by the rest of the world at commercial banks in Switzerland and at the SNB went up by CHF 59 billion to CHF 779 billion. This increase can be attributed in particular to customers abroad increasing their deposits at commercial banks in Switzerland and to banks abroad increasing their sight deposits at the SNB.

Chart 6a

SWISS FINANCIAL ASSETS VIS-À-VIS THE REST OF THE WORLD, BY FINANCIAL INSTRUMENT

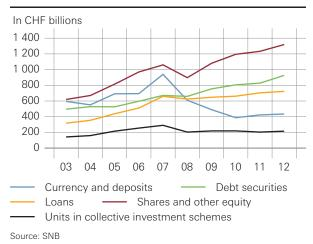
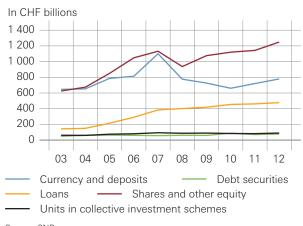


Chart 6b

SWISS LIABILITIES VIS-À-VIS THE REST OF THE WORLD, BY FINANCIAL INSTRUMENT



Source: SNB

Tables

Page		Table
A3		Conventions and notes
A4	1	Financial assets and liabilities by sector
A8	2	Non-financial corporations
A12	3	Financial corporations
A16	4	Swiss National Bank
A20	5	Commercial banks
A24	6	Investment funds
A28	7	Other financial intermediaries
A32	8	Insurance corporations and pension funds
A36	9	General government
A40	10	Central government
A44	11	Cantons
A48	12	Municipalities
A52	13	Social security funds
A56	14	Households and NPISHs
A60	15	Total domestic
A64	16	Rest of the world

Conventions and notes

CONVENTIONS

0	Value negligible
_	Absolute zero
	Data not applicable
	Data not yet available

NOTES

Rounding differences

Deviations between the totals and the sums of components are due to rounding.

Long time series

The Swiss financial accounts tables, including tables covering longer periods of time, are available on the SNB website in a format that can be processed electronically: www.snb.ch, *Statistics, Statistical publications, Swiss Financial Accounts.*

1 Financial assets and liabilities by sector

Year-end stocks of financial assets and liabilities for 2012

In CHF millions

Financial assets

ESA code	Domestic					
	Non-financial corporations	Finar	ncial corpora	ations		
		Total	l	Swiss National Bank	Commercial banks	
	S.11	S.12		S.121	S.122	
		1	2	3		4
AF.11		•	50772	50772		
ΔF 12			4 249	4 249		

Monetary gold	AF.11		50772	50772	
SDRs	AF.12		4 2 4 9	4 2 4 9	
Currency and deposits	AF.2	258 097	937 581	93705	674263
Currency	AF.21	5717	8837	135	8702
Transferable deposits	AF.22	225 525	587 476	85753	369851
Other deposits	AF.29	26855	341 268	7817	295710
Debt securities	AF.3	84 47 1	1049317	300 896	93315
Short-term securities	AF.31	2246	55964	942	16150
Long-term securities	AF.32	82 225	993 353	299954	77 165
Loans	AF.4	265 196	1615352	1878	1 156 832
Shares and other equity	AF.51	475 497	1018229	52 272	111979
Units in collective investment schemes	AF.52	18 639	555 253	_	6588
Insurance and pension schemes	AF.6	8436	7 426		
Non-life insurance technical reserves	AF.61	8436			
Life insurance entitlements	AF.62				
Pension entitlements	AF.63		7 426		
Financial derivatives	AF.7		76923	111	76812
Structured products	-	2 859	9 100	_	0
Other accounts receivable	AF.8	24 331			
Total		1 137 526	5 324 202	503 883	2 119 789

						Rest of the world	Total sectors
			General government	Households and NPISHs	Total		
Investment	Other financial	Insurance	government				
funds	intermediaries	corporations					
		and pension funds					
S.123+S.124	S.125+S.126 +S.127	S.128+S.129	S.13	S.14+S.15	S.1	S.2	S.1+S.2
5	6	7	8	9	10	11	12
					50772		50 772
					4 2 4 9	4613	8 862
16939	75 238	77 436	38 140	671 532	1 905 350	779 281	2 684 631
			135	37 721	52410	14 495	66 905
15273	57 948	58651	32213	239 456	1 084 670	408 380	1 493 050
1 666	17 290	18 785	5 792	394 355	768270	356 406	1 124 676
268 060	53 274	333 772	20 118	115 884	1 269 790	77 271	1 347 061
15648	12 005	11219	0	572	58 782	7 884	66 666
252412	41 269	322 553	20118	115312	1 211 008	69387	1 280 395
	394 911	61731	27 753		1908301	477 293	2 385 594
149978	458 455	245 545	114 470	226 647	1 834 843	1 248 857	3 083 700
54691	73 927	420 047	5 0 3 1	179 860	758783	89709	848 492
		7 426		890 223	906 085	112 028	1018113
				65 323	73 759	31 951	105 710
				103 930	103 930	0	103 930
		7 426		720 970	728396	80 077	808 473
			387		77 310	66 797	144 107
	4 762	4 3 3 8	0	23712	35671	0	35 67 1
			46 495		70826		70 826
489 668	1 060 567	1 150 295	252 394	2 107 858	8 821 980	2 855 849	11 677 829

AF/S: ESA codes for financial instruments and sectors.

1 Financial assets and liabilities by sector

Year-end stocks of financial assets and liabilities for 2012 $\ensuremath{\mathsf{In}}\xspace$ In CHF millions

ESA code	Domestic				
	Non-financial	Financial corpor	ations		
	corporations	Total	Swiss National Bank	Commercial banks	
	S.11	S.12	S.121	S.122	
	1	2	3		4

Liabilities					
SDRs	AF.12		4613	4613	
Currency and deposits	AF.2	110 531	2 130 805	436 55 1	1 693 151
Currency	AF.21		61 801	61 801	
Transferable deposits	AF.22	73 501	1 279 282	368 738	909 44 1
Other deposits	AF.29	37 030	789722	6012	783710
Debt securities	AF.3	87 289	197 196	_	80 226
Short-term securities	AF.31	818	1 1 2 3	_	1 1 2 3
Long-term securities	AF.32	86471	196073	—	79103
Loans	AF.4	462 351	388 540	_	81632
Shares and other equity	AF.51	1 1 1 4 5 4 6	649896	59 092	
Units in collective investment schemes	AF.52		632785		
Insurance and pension schemes	AF.6		1 008 978		
Non-life insurance technical reserves	AF.61		104 276		
Life insurance entitlements	AF.62		103 930		
Pension entitlements	AF.63		800772		
Financial derivatives	AF.7		80 693	166	80 527
Structured products	-		0		0
Other accounts payable	AF.8				
Total		1774717	5 093 506	500 422	
Financial net worth	BF.90	- 637 191	230 696	3461	

						Rest of the world	Total sectors
			General	Households	Total		
Line and the second second	Other firmerial	L La	government	and NPISHs			
Investment funds	Other financial intermediaries	Insurance					
Tunus	Interneularies	corporations and pension					
		funds					
S.123+S.124	S.125+S.126	S.128+S.129	S.13	S.14+S.15	S.1	S.2	S.1+S.2
	+S.127	7			10	11	10
5	6	7	8	9	10	11	12
					4613	4 2 4 9	8 862
	1 103		8 840		2 250 176	434 455	2 684 631
			2 903		64 704	2 201	66 905
	1 103		2907		1 355 690	137360	1 493 050
•			3 0 3 0		829782	294 894	1 124 676
	107 715	9 255	136 094	0	420 579	926 482	1 347 061
			13006	0	14947	51719	66 666
	107 715	9 2 5 5	123 088	0	405 632	874763	1 280 395
8 2 6 0	284 336	14312	80 535	731 298	1 662 724	722 870	2 385 594
				0	1764442	1 3 19 2 58	3 083 700
556561	76 224				632 785	215 707	848 492
		1 008 978	9 135		1018113		1 018 113
		104 276	1 434		105710		105 710
		103 930			103 930	0	103 930
		800 772	7 701		808 473		808 473
			532		81 225	62 882	144 107
	0				0	35 67 1	35 67 1
			61278	9 548	70826		70 826
564821			296 4 14	740 846	7 905 483	3721574	11 627 057
- 75 153			- 44 020	1 367 012	916 497	- 865 725	

AF/S: ESA codes for financial instruments and sectors.

2 Non-financial corporations

Stocks of financial assets and liabilities

	ESA code	2008	2009	2010	2011	2012
		1	2	3	4	5
Financial assets						
Currency and deposits	AF.2	170 620	180 709	185 965	215 466	258 097
Currency	AF.21	5 294	4955	4 739	5336	5717
Transferable deposits In Switzerland Abroad	AF.22	109 833 109 833 	143 594 143 594 	152 113 152 113 	182 620 182 620 	225 525 225 525
Other deposits In Switzerland Abroad	AF.29	55 493 43 772 11 721	32 160 25 821 6 339	29 113 25 684 3 429	27 510 24 834 2 676	26 855 24 860 1 995
Debt securities	AF.3	78 921	97 332	115 134	96 0 69	84 47 1
Short-term securities Domestic issuers Foreign issuers	AF.31	3 469 1 112 2 357	6722 1815 4907	18617 15421 3196	5872 3914 1958	2 246 1 066 1 180
Long-term securities Domestic issuers Foreign issuers	AF.32	75 452 16 301 59 151	90 610 17 082 73 528	96 517 27 081 69 436	90 197 29 575 60 622	82 225 27 829 54 396
Loans	AF.4	198 516	235 498	234 225	264 611	265 196
Domestic borrowers ¹ Foreign borrowers		3 812 194 704	4 701 230 797	5 525 228 700	6 706 257 905	7 801 257 395
Shares and other equity	AF.51	409 207	441014	450 349	460 787	475 497
Portfolio investments Domestic issuers Foreign issuers		80 978 66 026 14 952	86 028 68 452 17 576	79 844 63 173 16 671	70 305 57 504 12 801	67 506 57 749 9 757
Participating interests In Switzerland		328 229	354 986	370 505	390 482	407 991
Abroad		328 229	354 986	370 505	390 482	407 991
Units in collective investment schemes	AF.52	19 669	19737	19 782	17 038	18 639
Insurance and pension schemes	AF.6	8610	8711	8 801	8748	8 436
Financial derivatives	AF.7					
Structured products	-	5 051	4 569	3 057	2 762	2 859
Other accounts receivable ²	AF.8	20 079	24 138	23 980	22915	24 331
Total		910 673	1011708	1 041 293	1 088 396	1 137 526

	ESA code	2008	2009	2010	2011	2012
		1	2	3	4	5
Liabilities				'	'	'
Currency and deposits	AF.2	64 204	77 272	85 725	100 707	110 531
Currency	AF.21	04204	11212	03723	100707	110 331
Transferable deposits	AF.22	46 459	53 375	56 405	66 524	73 501
Other deposits	AF.29	17 745	23 897	29 320	34 183	37 030
Debt securities	AF.3	71396	78977	82 157	83 502	87 289
Short-term securities	AF.31	1 052	918	762	474	818
Long-term securities	AF.32	70344	78 059	81 395	83 028	86471
Loans	AF.4	376 007	407 417	415 212	445 669	462 351
From Switzerland		199562	213 197	219754	232 635	245267
From abroad		176445	194 220	195 458	213 034	217 084
Shares and other equity	AF.51	820 304	948 072	980 341	1 000 627	1 1 1 4 5 4 6
Units in collective investment schemes	AF.52					
Insurance and pension schemes	AF.6					
Financial derivatives	AF.7					
Structured products	-					
Other accounts payable	AF.8					
Total		1 331 911	1511738	1 563 435	1 630 505	1774717
Financial net worth	BF.90	- 421 238	- 500 030	- 522 142	- 542 109	- 637 191

Includes only loans granted by PostFinance to the Confederation, cantons and municipalities.
Includes only counterpart entries corresponding to general government sector.

2 Non-financial corporations

Financial transactions

	ESA code	2008	2009	2010	2011	2012
		1	2	3	4	5
Financial assets						
Currency and deposits	F.2	- 111	10 157	5 676	29 528	42 660
Currency	F.21	- 249	- 339	- 216	597	381
Transferable deposits In Switzerland Abroad	F.22	25 019 25 019 	33 761 33 761 	8519 8519 	30 507 30 507	42 905 42 905
Other deposits In Switzerland Abroad	F.29	- 24 881 - 18 150 - 6 731	- 23 265 - 17 951 - 5 314	- 2 627 - 137 - 2 490	- 1 576 - 850 - 726	- 626 26 - 652
Debt securities	F.3	- 1704	17 381	19 673	- 18937	- 12 333
Short-term securities Domestic issuers Foreign issuers	F.31	- 2 009 1 009 - 3 018	3 291 703 2 588	12 327 13 606 – 1 279	- 12 201 - 11 507 - 694	- 3 781 - 2 848 - 933
Long-term securities Domestic issuers Foreign issuers	F.32	305 - 1 666 1 971	14 090 539 13 551	7 346 9 829 – 2 483	- 6 736 1 398 - 8 134	- 8 552 - 1 827 - 6 725
Loans	F.4	7 2 1 8	15 379	2 826	27 884	2 050
Domestic borrowers ¹ Foreign borrowers		1 489 5 729	889 14 490	824 2 002	1 181 26 703	1 095 955
Shares and other equity	F.51	18 434	19703	23 003	8933	18 343
Portfolio investments Domestic issuers Foreign issuers		- 9 581 - 14 004 4 423	- 10243 - 9548 - 695	- 4 969 - 5 358 389	- 1 853 1 045 - 2 898	- 11 276 - 7 234 - 4 042
Participating interests		28 0 1 5	29946	27 972	10786	29619
In Switzerland Abroad		 28015	 29946	27 972	 10786	
Units in collective investment schemes	F.52	- 8 259	- 1597	525	- 2 258	566
Insurance and pension schemes	F.6	668	101	90	- 53	- 312
Financial derivatives	F.7					
Structured products	-	- 270	- 437	- 1 151	- 84	- 22
Other accounts receivable ²	F.8	1 302	4 059	- 158	- 1 065	1 416
Total		17 278	64746	50 484	43 948	52 368

	ESA code	2008	2009	2010	2011	2012
		1	2	3	4	5
Liabilities						
Currency and deposits	F.2	12742	13 068	8 453	14982	9824
Currency	F.21					
Transferable deposits	F.22	9731	6916	3 030	10119	6977
Other deposits	F.29	3011	6152	5 4 2 3	4863	2847
Debt securities	F.3	3 0 7 0	8065	5 653	5 112	5 235
Short-term securities	F.31	529	- 134	- 156	- 288	344
Long-term securities	F.32	2 5 4 1	8199	5 809	5 400	4891
Loans	F.4	- 1 229	24837	7 303	30 833	18055
From Switzerland		7 408	13 635	6 557	12881	12632
From abroad		- 8637	11 202	746	17 952	5423
Shares and other equity	F.51	4960	12 969	4 2 4 1	1 534	2067
Units in collective investment schemes	F.52					
Insurance and pension schemes	F.6					
Financial derivatives	F.7					
Structured products	_					
Other accounts payable	F.8					
Total		19 543	58 939	25 650	52 461	35 181
Net lending/net borrowing	B.9	- 2 265	5807	24834	- 8 5 1 3	17 187

Includes only loans granted by PostFinance to the Confederation, cantons and municipalities.
Includes only counterpart entries corresponding to general government sector.

3 Financial corporations

Stocks of financial assets and liabilities

	ESA code	2008	2009	2010	2011	2012
		1	0		4	F
		1	2	3	4	5
Financial assets						
Monetary gold	AF.11	30 862	38 186	43 988	49 380	50 772
SDRs	AF.12	245	5 556	4 670	4621	4 249
Currency and deposits	AF.2	808 902	695 274	602 006	804604	937 581
Currency	AF.21	9327	9628	8 2 9 2	8110	8 837
Transferable deposits In Switzerland Abroad	AF.22	196 478 125 699 70 779	222 940 156 813 66 127	211 076 154 836 56 240	417 852 326 292 91 560	587 476 450 116 137 360
Other deposits In Switzerland Abroad	AF.29	603 097 125 260 477 837	462 706 75 992 386 714	382 638 80 323 302 315	378 642 72 872 305 770	341 268 64 641 276 627
Debt securities	AF.3	757 420	841 484	952 818	943 255	1 049 317
Short-term securities Domestic issuers Foreign issuers	AF.31	97 986 30 170 67 816	103 916 28 088 75 828	100 555 64 157 36 398	55 302 12 360 42 942	55 964 5 919 50 045
Long-term securities Domestic issuers Foreign issuers	AF.32	659 434 223 378 436 056	737 568 235 678 501 890	852 263 242 216 610 047	887 953 243 706 644 247	993 353 250 454 742 899
Loans	AF.4	1 423 911	1 452 033	1 491 466	1543613	1 615 352
Domestic borrowers Foreign borrowers		994 411 429 500	1 035 494 416 539	1 058 879 432 587	1 098 426 445 187	1 150 446 464 906
Shares and other equity	AF.51	653 546	817 662	930 589	928 298	1018229
Portfolio investments Domestic issuers Foreign issuers		258 539 125 332 133 207	329 895 152 853 177 042	368 109 172 151 195 958	343 253 158 340 184 913	416 940 174 600 242 340
Participating interests In Switzerland Abroad		395 007 13 288 381 719	487 767 9614 478 153	562 480 3 836 558 644	585 045 3 995 581 050	601 289 7 321 593 968
Units in collective investment schemes	AF.52	341 998	421 586	493 038	504 032	555 253
Insurance and pension schemes	AF.6	14 751	8792	7 192	9670	7 426
Financial derivatives ¹	AF.7	140 729	71001	89 731	91904	76923
Structured products	-	14 689	14215	12 677	10537	9 100
Other accounts receivable	AF.8					
Total		4 187 053	4 365 789	4 628 175	4889914	5 324 202

	ESA code	2008	2009	2010	2011	2012
		1	2	3	4	5
	I	1	–	1 -	1	-
Liabilities						
SDRs	AF.12	_	5312	4737	4735	4613
Currency and deposits	AF.2	1 628 109	1610175	1 585 797	1871145	2 130 805
Currency	AF.21	49161	49966	51 498	55 729	61 801
Transferable deposits	AF.22	551 277	759251	769 420	1019056	1 279 282
Other deposits	AF.29	1 027 671	800 958	764 879	796360	789722
Debt securities	AF.3	195 297	202 059	287 977	204 605	197 196
Short-term securities	AF.31	27 067	29 0 98	110 033	17314	1 1 2 3
Long-term securities	AF.32	168230	172961	177 944	187 291	196073
Loans	AF.4	342 186	352 559	374 149	364 888	388 540
Shares and other equity	AF.51	557 629	635 902	636 632	616730	649 896
Units in collective investment schemes	AF.52	408 146	495 304	562 460	569 474	632 785
Insurance and pension schemes	AF.6	898 333	923 460	941 307	969 376	1008978
Non-life insurance technical reserves	AF.61	98167	100341	98 953	101 501	104 276
Life insurance entitlements	AF.62	101 375	103 103	102 718	102115	103930
Pension entitlements	AF.63	698 791	720016	739 636	765 760	800 772
Financial derivatives ¹	AF.7	152 969	74751	98 351	98 29 1	80 693
Structured products	_	0	0	0	0	0
Other accounts payable	AF.8					
Total		4 182 669	4 299 522	4 491 410	4 699 244	5 093 506
Financial net worth	BF.90	4384	66 267	136 765	190 670	230 696

¹ Until 2003 (cf. SNB website for data), includes only Swiss National Bank items as well as commercial bank counterpart entries corresponding to the Swiss National Bank and general government items.

3 Financial corporations

Financial transactions

	ESA code	2008	2009	2010	2011	2012
		1	2	3	4	5
Financial assets						
Monetary gold	F.11	_		_	_	_
SDRs	F.12	- 22	5311	- 301	- 44	- 256
Currency and deposits	F.2	- 225 789	- 109 082	- 62 280	212 396	139 205
Currency	F.21	1 669	301	- 1 336	- 182	727
Transferable deposits In Switzerland Abroad	F.22	48 826 49 519 – 693	24 576 29 974 – 5 398	- 8 277 - 1 704 - 6 573	213 562 170 507 43 055	169 599 123 795 45 804
Other deposits In Switzerland Abroad	F.29	- 276 284 - 2 209 - 274 075	- 133 959 - 49 631 - 84 328	- 52 667 5 707 - 58 374	- 984 - 7371 6387	- 31 121 - 7 929 - 23 192
Debt securities	F.3					
Loans	F.4	5 162	28787	62 377	27 116	70 669
Domestic borrowers Foreign borrowers		28 425 - 23 263	41 083 - 12 296	23 385 38 992	39 547 - 12 431	52 020 18 649
Shares and other equity	F.51					
Units in collective investment schemes	F.52					
Insurance and pension schemes	F.6	- 771	- 447	- 406	- 138	- 660
Financial derivatives	F.7					
Structured products	-					
Other accounts receivable	F.8					
Total						

	ESA code	2008	2009	2010	2011	2012
		1	2	3	4	5
	I	·	-	0		0
Liabilities						
SDRs	F.12	—	5312	—	—	_
Currency and deposits	F.2	- 198 898	- 15 428	38 411	282 659	276 565
Currency	F.21	4 902	805	1 532	4 2 3 1	6072
Transferable deposits	F.22	109012	209176	36 079	248 51 1	266 670
Other deposits	F.29	- 312 812	- 225 409	800	29917	3823
Debt securities	F.3					
Loans	F.4	22 979	6429	- 468	- 19 882	17 966
Shares and other equity	F.51					
Units in collective investment schemes	F.52					
Insurance and pension schemes	F.6	11 102	27 921	25 534	30 355	31218
Non-life insurance technical reserves	F.61	- 13 178	2174	- 1 388	2 548	2775
Life insurance entitlements	F.62	-3427	1 728	- 385	- 603	1815
Pension entitlements	F.63	27 707	24019	27 307	28410	26628
Financial derivatives	F.7					
Structured products	-					
Other accounts payable	F.8					
Total						
Net lending/net borrowing	B.9					

4 Swiss National Bank

Stocks of financial assets and liabilities

Financial assets 1 2 3 4 5 Financial assets Monetary gold AF.11 30.862 38.186 43.988 49.380 50.772 SDRs AF.12 245 5555 4670 4621 4249 Currency and deposits AF.2 115.695 41.352 3608 55.497 93.705 Currency AF.21 113 116 136 120 135 Transferable deposits AF.22 190 1092 932 30.154 65.763 In Switzerland Afrad 711 631 711 221 663 723 Abroad 711 631 711 631 711 63 717 717 Diff deposits AF.3 59246 11036 1249 1087 942 Debt securities AF.31 459 816 1249 1087 942 Domestic issuers AF.32 58.787 109.363 214.765 299.		ESA code	2008 2	2009	2010	2011	2012
Financial assets AF. 11 30 862 38 186 43 988 49 380 50 772 SDRs AF. 12 245 5 556 4 670 4 621 4 249 Currency and deposits AF. 2 115 695 41 352 3 608 55 497 93 705 Currency AF. 21 113 116 136 120 135 Transferable deposits AF. 22 910 1002 932 30 154 85 733 In Switzerland 199 261 221 663 723 Abroad 711 831 711 29 491 65 030 Other deposits AF.29 114 672 40 144 2540 25 223 7817 Datroad 81 029 33 963 2540 18107 7817 Dets securities AF.3 59 246 110 136 194 832 215 852 30 896 Short-tern securities AF.31 459 816 1249 1067 942 Long-tern securities							
Monetary gold AF.11 30 862 38 186 43 988 49 380 50 772 SDRs AF.12 245 5556 4670 4621 4249 Currency and deposits AF.2 115 695 41 352 3 608 55 497 93 705 Currency AF.21 113 116 136 120 135 In Switzerland AF.22 910 1092 392 30 154 457 53 In Switzerland AF.29 114 672 40 144 2540 25223 7817 In Switzerland A543 6181 0 711 603 723 Abroad AF.3 59 246 110 136 194 832 215 852 300 896 Short term securities AF.31 459 816 1249 1087 942 Domestic issuers AF.32 58 787 109 320 193 583 214 765 299 954 Domestic issuers AF.4 337 3793 2613 2229 1878			1	2	3	4	5
SDRs AF.12 245 5556 4670 4621 4249 Currency and deposits AF.2 11569 41352 3608 55497 93705 Currency AF.21 1113 116 136 120 135 Transferable deposits AF.22 910 1092 932 30154 85753 In Switzerland AF.22 910 1092 932 30154 85703 Abroad 711 831 711 2491 65030 723 Abroad 711 831 711 2491 65030 716 Dets securities AF.3 59246 110136 194832 215852 300896 Short-term securities AF.31 459 816 1249 1087 942 Long-term securities AF.32 58787 109320 139583 214765 299 54 Domestic issuers AF.4 337 3793 2613 2229 154	Financial assets						
Currency and deposits AF.2 115 695 41 352 3608 55 497 93 70 Currency AF.21 113 116 136 120 135 Transferable deposits AF.22 910 1092 932 30 154 85 753 In Switzerland 199 261 221 663 723 Abroad 711 831 711 29 491 85 030 Other deposits AF.29 114 672 40 144 2540 25 223 7817 In Switzerland Abroad 61029 33 663 25440 1810 7817 Debt securities AF.3 59 246 110 136 194.832 215 852 30 096 Short-term securities AF.31 459 816 1249 1087 942 Domestic issuers AF.32 58 767 109 320 135 633 214 765 299 944 Domestic issuers AF.4 337 3793 2613 2229 1878	Monetary gold	AF.11	30 862	38 186	43 988	49 380	50 772
Currency AF.21 113 116 136 120 135 Transferable deposits AF.22 910 1092 332 30154 85753 In Switzerland 711 831 711 29491 85030 Other deposits AF.29 114 672 40144 2540 25223 7817 In Switzerland AF.33 59246 110136 194832 215852 300896 Short-term securities AF.31 459 816 1249 1087 942 Domestic issuers AF.32 58787 109320 135583 214765 29954 Long-term securities AF.4 337 3793 2613 2229 1878 Domestic issuers AF.4 337 3793 2613 2229 1878 Domestic issuers AF.4 337 3793 2613 2229 1878 Domestic issuers AF.51 5766 7126 21608 20731 52272	SDRs	AF.12	245	5 556	4 670	4621	4 2 4 9
Transferable deposits AF.22 910 1092 932 30 154 85 753 In Switzerland 711 281 711 281 721 85 030 Other deposits Abroad 711 281 711 2944 85 030 Other deposits AF.29 114 672 40 144 2540 25 223 7817 In Switzerland 33 643 6181 0 7116 0 7817 Debt securities AF.3 59 246 110 136 194 832 215 852 300 896 Short-term securities AF.31 459 816 1249 1067 942 Domestic issuers 6 109 320 193 583 214 765 299 54 Long-term securities AF.32 58 787 109 320 193 583 214 765 299 54 Domestic issuers AF.4 337 3793 2613 2229 1878 Domestic borrowers 11 0 0 0 0 0 0	Currency and deposits	AF.2	115 695	41352	3 608	55 497	93 705
In Switzerland 199 261 221 663 723 Abroad 711 831 711 29491 85030 Other deposits AF.29 114 672 40144 2540 25223 7817 In Switzerland 33643 6181 0 7116 0 Abroad 81029 33963 2540 18107 7817 Debt securities AF.3 59246 110136 194.832 215.852 300.896 Short-term securities AF.31 459 816 1249 1087 942 Domestic issuers AF.32 8787 109320 193563 214765 299.954 Long-term securities AF.4 337 3793 2613 2229 1878 Domestic issuers 11 0 0 0 0 0 2267 Foreign issuers 211 10 0 0 0 0 0 0 0 Domestic issuers 2561 6943 21426 20571 52121 20571 521212 <td< td=""><td>Currency</td><td>AF.21</td><td>113</td><td>116</td><td>136</td><td>120</td><td>135</td></td<>	Currency	AF.21	113	116	136	120	135
Abroad 711 831 711 29491 85030 Other deposits AF.29 114 672 40144 2540 25223 7817 In Switzerland 3643 0 7116 80129 33963 2540 18107 7817 Debt securities AF.3 59246 110136 194832 215852 300896 Short-term securities AF.31 459 816 1249 1087 942 Domestic issuers 0	Transferable deposits	AF.22	910	1 0 9 2	932	30 154	85 753
Other deposits In Switzerland Abroad AF.29 114 672 33 643 40 144 6 181 2540 0 25223 7 817 0 Debt securities AF.3 59 246 110 136 194 832 0 215 852 0 3008 396 Short-term securities AF.31 459 816 1249 1087 942 Domestic issuers AF.31 459 816 1249 1087 942 Long-term securities AF.32 18787 109320 193 583 214 765 299 954 Long-term securities AF.32 18787 109320 193 583 214 766 299 954 Long-term securities AF.4 337 3793 2613 2229 1878 Domestic borrowers AF.4 337 3793 2613 2229 1878 Domestic issuers AF.51 5766 7126 21608 20731 52121 Portiolio investments AF.51 5756 7126 21608 20571 52121 Portiolio investments AF.52 <							
In Switzerland Abroad 33 643 6 181 0 7116 0 Abroad 81 029 33 963 2 540 18107 7817 Debt securities AF.3 59 246 110 136 194 832 215 852 300 896 Short-term securities AF.31 459 816 1249 1087 942 Domestic issuers 459 816 1249 1087 942 Long-term securities AF.32 58 787 103 320 193 583 214 765 299 954 Domestic issuers AF.4 337 3793 2613 2229 1878 Domestic borrowers 11 10 0 0 0 0 0 Domestic borrowers 21 5561 6943 21426 20571 52121 Portiolio investments 5561 6943 21426 20571 52121 Domestic issuers 5561 6943 21426 20571 52121 Portiolio investments 195 183 182 160 151 Domestic issuers 9							
Abroad 81 029 33 963 2 540 18 107 7 817 Debt securities AF.3 59 246 110 136 194 832 215 852 300 896 Short-term securities AF.31 459 816 1 249 1 087 942 Domestic issuers 453 816 1 249 1 087 942 Long-term securities AF.32 58 787 100 320 19 35 83 214 765 29 994 Domestic issuers AF.32 58 787 100 320 19 35 83 214 765 29 995 Domestic issuers AF.4 337 3793 2613 2229 1878 Domestic borrowers 326 3783 2613 2229 1878 Shares and other equity AF.51 5756 7126 21608 20731 52272 Portigin issuers 5611 6943 21 426 20571 52 121 0 <th< td=""><td></td><td>AF.29</td><td></td><td></td><td></td><td></td><td></td></th<>		AF.29					
Debt securities AF.3 59 246 110 136 194 832 215 852 300 896 Short-term securities AF.31 459 816 1249 1087 942 Domestic issuers 459 816 1249 1087 942 Long-term securities AF.32 58777 109 320 133583 214 765 299 954 Domestic issuers AF.32 1858 4 660 17 69 1999 2205 Domestic issuers AF.4 337 3793 2613 2229 1878 Domestic borrowers 11 10 0 0 0 0 Foreign borrowers 326 3783 2613 2229 1878 Shares and other equity AF.51 5756 7126 21608 20731 52272 Portigin issuers 195 183 182 160 151 In Switzerland 105 93 92 70 61 Abroad 90 90 <td< td=""><td></td><td></td><td></td><td></td><td></td><td></td><td></td></td<>							
Short-term securities AF.31 459 816 1249 1087 942 Domestic issuers 459 816 1249 1087 942 Long-term securities AF.32 58 787 109320 193 583 214 765 299 954 Domestic issuers 1858 4860 1 769 1999 2205 Foreign issuers 1858 4860 1 769 1999 2205 Loans AF.4 337 3793 2613 2229 1878 Domestic borrowers 11 10 0 0 0 0 Foreign borrowers 326 3783 2613 2229 1878 Shares and other equity AF.51 5756 7126 21608 20731 52272 Portfolio investments 5561 6943 21426 20571 52 121 Domestic issuers 5561 6943 21426 20571 52 121 Portigin issuers 195 183 182 160 151 In Switzerland 105 93 92 70 <td>Abioau</td> <td></td> <td>01023</td> <td>33 303</td> <td>2 340</td> <td>10107</td> <td>7017</td>	Abioau		01023	33 303	2 340	10107	7017
Domestic issuers 0	Debt securities	AF.3	59 246	110 136	194 832	215852	300 896
Foreign issuers 459 816 1249 1087 942 Long-term securities AF.32 58 787 109 320 193 583 214 765 299 954 Domestic issuers 1858 4860 1769 1999 2205 Foreign issuers AF.4 337 3793 2613 2229 1878 Domestic borrowers 11 10 0 0 0 0 0 Foreign borrowers 11 10 0 0 0 0 0 Shares and other equity AF.51 5756 7126 21608 20731 52272 Portiolio investments 5561 6943 21426 20571 52121 Domestic issuers 5561 6943 21426 20571 52121 Participating interests 195 183 182 160 151 In Switzerland 105 93 92 70 61 Abroad 90 90 90 90 90 90 90 Units in collective investment schemes AF	Short-term securities	AF.31	459	816	1 249	1 087	942
Long-term securities AF.32 58.787 109.320 193.583 214.765 299.954 Domestic issuers 1858 4.860 1.769 1.999 2.205 Foreign issuers AF.4 337 3793 2.613 2.229 1.878 Domestic borrowers 11 10 0 0 0 0 0 Foreign borrowers 2.613 2.229 1.878 2.613 2.229 1.878 Shares and other equity AF.51 5.756 7.126 2.1608 2.0731 5.2272 Portfolio investments 5.561 6.943 2.14.26 2.0571 5.2121 Domestic issuers 0 0 0 0 0 Participating interests 195 183 1.82 160 151 In Switzerland 105 9.3 9.2 70 61 4.64 3.23 2.38 111 In switzerland 195 1.93 9.2 70 61 1.51 1.51 1.51 1.51 1.51 1.51 1.51 1.51 <td< td=""><td>Domestic issuers</td><td></td><td>0</td><td>0</td><td>0</td><td>0</td><td>0</td></td<>	Domestic issuers		0	0	0	0	0
Domestic issuers 1858 4860 1769 1999 2205 Foreign issuers AF.4 337 3793 2613 2229 1878 Domestic borrowers 11 10 0 0 0 0 Foreign borrowers 326 3783 2613 2229 1878 Shares and other equity AF.51 5756 7126 21608 20731 52272 Portfolio investments 5561 6943 21426 20571 52121 Domestic issuers 195 183 182 160 151 In Switzerland 105 93 92 70 61 Abroad 90	Foreign issuers		459	816	1 249	1 087	942
Foreign issuers 56 929 104 460 191 814 212 766 297 749 Loans AF.4 337 3793 2613 2229 1878 Domestic borrowers 11 10 0<	-	AF.32					
Loans AF.4 337 3793 2613 2229 1878 Domestic borrowers 11 10 0							
Domestic borrowers 11 10 0 0 0 Foreign borrowers 326 3783 2613 2229 1878 Shares and other equity AF.51 5756 7126 21608 20731 52272 Portfolio investments 5561 6943 21426 20571 52121 Domestic issuers 5561 6943 21426 20571 52121 Participating interests 195 183 182 160 151 Participating interests 195 183 182 160 151 Abroad 105 93 92 70 61 Abroad 90 90 90 90 90 90 Units in collective investment schemes AF.52 - - - - - Insurance and pension schemes AF.6 Financial derivatives AF.7 2671 66 83 238	Foreign issuers		56 929	104 460	191814	212766	297749
Foreign borrowers 326 3783 2613 2229 1878 Shares and other equity AF.51 5756 7126 21608 20731 52272 Portfolio investments 5561 6943 21426 20571 52121 Domestic issuers 0	Loans	AF.4	337	3 793	2 613	2 2 2 9	1 878
Shares and other equity AF.51 5756 7126 21608 20731 52272 Portfolio investments 5561 6943 21426 20571 52121 Domestic issuers 0 0 0 0 0 0 0 Participating interests 195 183 182 160 151 In Switzerland 105 93 92 70 61 Abroad 90 90 90 90 90 90 90 Units in collective investment schemes AF.52 — — — — — Insurance and pension schemes AF.6 … … … … … Structured products — — — — — — — Other accounts receivable AF.8 … … … … … …	Domestic borrowers		11	10	0	0	0
Portfolio investments 5561 6943 21426 20571 52121 Domestic issuers 5561 6943 21426 20571 52121 Participating interests 195 183 182 160 151 In Switzerland 105 93 92 70 61 Abroad 90 90 90 90 90 90 90 Units in collective investment schemes AF.52 Insurance and pension schemes AF.6 Structured products - Other accounts receivable AF.8	Foreign borrowers		326	3 783	2613	2 2 2 9	1 878
Domestic issuers 0	Shares and other equity	AF.51	5 756	7 126	21 608	20731	52 272
Foreign issuers 5 561 6 943 21 426 20 571 52 121 Participating interests 195 183 182 160 151 In Switzerland 105 93 92 70 61 Abroad 90 90 90 90 90 90 90 Units in collective investment schemes AF.52 — — — — — Insurance and pension schemes AF.6 Financial derivatives AF.7 2671 66 83 238 111 Structured products — — — — — — — Other accounts receivable AF.8	Portfolio investments		5 561	6943	21 426	20571	52 121
Participating interests 195 183 182 160 151 In Switzerland 105 93 92 70 61 Abroad 90 90 90 90 90 90 90 Units in collective investment schemes AF.52 — — — — — Insurance and pension schemes AF.6 Financial derivatives AF.7 2671 66 83 238 111 Structured products — — — — — — Other accounts receivable AF.8							
In Switzerland Abroad1059392706190909090909090Units in collective investment schemesAF.52————Insurance and pension schemesAF.6Financial derivativesAF.726716683238111Structured products—————Other accounts receivableAF.8							
Abroad909090909090Units in collective investment schemesAF.52—————Insurance and pension schemesAF.6Financial derivativesAF.726716683238111Structured products——————Other accounts receivableAF.8							
Units in collective investment schemesAF.52Insurance and pension schemesAF.6Financial derivativesAF.72 6716683238111Structured productsOther accounts receivableAF.8							
Insurance and pension schemesAF.6Financial derivativesAF.72 6716683238111Structured productsOther accounts receivableAF.8	Abroad		90	90	90	90	90
Financial derivativesAF.72 6716683238111Structured productsOther accounts receivableAF.8	Units in collective investment schemes	AF.52	—	—	—	—	—
Structured productsOther accounts receivableAF.8	Insurance and pension schemes	AF.6					
Other accounts receivable AF.8	Financial derivatives	AF.7	2 671	66	83	238	111
	Structured products	-	_	_	_	_	_
Total 214812 206215 271402 348548 503883	Other accounts receivable	AF.8					
	Total		214812	206215	271 402	348 548	503 883

	ESA code	2008	2009	2010	2011	2012
		1	2	3	4	5
	I		2	5	4	5
Liabilities						
SDRs	AF.12	_	5312	4737	4735	4613
Currency and deposits	AF.2	130 169	108518	114 664	273 349	436 551
Currency	AF.21	49 161	49 966	51 498	55 729	61 801
Transferable deposits	AF.22	43 856	53 505	44 417	215707	368738
Other deposits	AF.29	37 152	5047	18749	1913	6012
Debt securities	AF.3	24 425	27 473	107 870	14719	_
Short-term securities	AF.31	24 425	27 473	107 870	14719	—
Long-term securities	AF.32	—	—	—	—	—
Loans	AF.4	—	—	—	—	—
Shares and other equity	AF.51	58 527	65 976	44 302	53 632	59 092
Units in collective investment schemes	AF.52					
Insurance and pension schemes	AF.6					
Financial derivatives	AF.7	1 263	36	65	135	166
Structured products	-					
Other accounts payable	AF.8					
Total		214384	207 315	271 638	346 570	500 422
Financial net worth	BF.90	428	- 1 100	- 236	1978	3461

4 Swiss National Bank

Financial transactions

	ESA code	2008	2009	2010	2011	2012
		1	2	3	4	5
Financial assets						
Monetary gold	F.11	_				
SDRs	F.12	- 22	5311	- 301	- 44	- 256
Currency and deposits	F.2	77 256	- 76 461	- 37 287	57 796	37 929
Currency	F.21	- 32	3	20	- 16	15
Transferable deposits In Switzerland Abroad	F.22	382 - 81 463	197 63 134	- 58 - 9 - 49	37 528 390 37 138	55 372 81 55 291
Other deposits In Switzerland Abroad	F.29	76 906 12 739 64 167	- 76 661 - 27 961 - 48 700	- 37 249 - 6 181 - 31 068	20 284 7 110 13 174	- 17 458 - 7 112 - 10 346
Debt securities	F.3	17 973	57 579	112 270	11 298	89819
Short-term securities Domestic issuers Foreign issuers	F.31	– 177 – 1 – 176	410 0 410	887 0 887	- 3 175 0 - 3 175	– 137 0 – 137
Long-term securities Domestic issuers Foreign issuers	F.32	18 150 - 566 18 716	57 169 2 964 54 205	111 383 - 3 166 114 549	14 473 130 14 343	89 956 197 89 759
Loans	F.4	80	3631	- 899	- 376	- 299
Domestic borrowers Foreign borrowers		0 80	- 1 3 632	- 10 - 889	0 - 376	0 - 299
Shares and other equity	F.51	2 978	170	14 67 1	1 145	27 663
Units in collective investment schemes	F.52	_	_	_	_	—
Insurance and pension schemes	F.6					
Financial derivatives	F.7					
Structured products	-	_	—	_	_	—
Other accounts receivable	F.8					
Total		98 265	- 9 770	88 454	69819	154 856

	ESA code	2008	2009	2010	2011	2012
		1	2	3	4	5
	I	I	I	I	I	I
Liabilities						
SDRs	F.12	_	5312	_	_	—
Currency and deposits	F.2	68 996	- 21651	6 146	158 685	163 202
Currency	F.21	4 902	805	1 532	4 2 3 1	6072
Transferable deposits	F.22	34 29 1	9649	- 9 088	171 290	153 031
Other deposits	F.29	29803	- 32 105	13 702	- 16836	4 0 9 9
Debt securities	F.3	24 425	4966	79 950	- 93 150	- 14719
Short-term securities	F.31	24 425	4 966	79 950	- 93 150	- 14719
Long-term securities	F.32	_	_	_	_	_
Loans	F.4	_	_	_	_	_
Shares and other equity	F.51	- 286	- 170	0	0	0
Units in collective investment schemes	F.52					
Insurance and pension schemes	F.6					
Financial derivatives	F.7					
Structured products	_					
Other accounts payable	F.8					
Total		93 135	- 11543	86 096	65 535	148 483
Net lending/net borrowing	B.9	5 130	1773	2 358	4 2 8 4	6373

5 Commercial banks

Stocks of financial assets and liabilities

	ESA code	2008	2009	2010	2011	2012
		1	2	3	4	5
Financial assets						
Currency and deposits	AF.2	552 773	524417	467 937	602 223	674 263
Currency	AF.21	9214	9512	8 1 5 6	7 990	8 702
Transferable deposits In Switzerland Abroad	AF.22	129 339 61 459 67 880	140 753 77 256 63 497	125 498 71 741 53 757	281 461 219 789 61 672	369 851 317 909 51 942
Other deposits In Switzerland Abroad	AF.29	414 220 43 878 370 342	374 152 39 033 335 119	334 283 47 589 286 694	312 772 36 257 276 515	295 710 34 526 261 184
Debt securities	AF.3	135 879	144 973	147 252	100 311	93 3 15
Short-term securities Domestic issuers Foreign issuers	AF.31	54 018 24 472 29 546	56311 25154 31157	55 407 45 582 9 825	17452 6734 10718	16 150 2 642 13 508
Long-term securities Domestic issuers Foreign issuers	AF.32	81 861 27 718 54 143	88 662 41 139 47 523	91 845 43 619 48 226	82 859 40 498 42 361	77 165 37 427 39 738
Loans	AF.4	1 029 853	1 039 815	1 060 404	1 099 067	1 156 832
Domestic borrowers Foreign borrowers		867 971 161 882	900 61 1 139 204	918 878 141 526	955 040 144 027	1 001 065 155 767
Shares and other equity	AF.51	126 095	124757	113 429	109 544	111 979
Portfolio investments Domestic issuers Foreign issuers		32 930 14 176 18 754	32 380 14 273 18 107	33 798 17 485 16 313	28913 14273 14640	26 335 13 570 12 765
Participating interests In Switzerland Abroad		93 165 13 183 79 982	92 377 9 521 82 856	79 631 3 744 75 887	80 631 3 925 76 706	85 644 7 260 78 384
Units in collective investment schemes	AF.52	4 583	6536	7 564	6017	6 588
Insurance and pension schemes	AF.6					
Financial derivatives ¹	AF.7	138 058	70935	89 648	91666	76812
Structured products	_	0	0	0	0	0
Other accounts receivable	AF.8					
Total		1987241	1911433	1 886 234	2 008 828	2 119 789

	ESA code	2008	2009	2010	2011	2012
		1	2	3	4	5
Liabilities						
Currency and deposits	AF.2	1 497 416	1 500 992	1 470 430	1 596 888	1 693 151
Currency	AF.21					
Transferable deposits Other deposits	AF.22 AF.29	506 897 990 519	705 081 795 91 1	724 300 746 130	802 441 794 447	909 441 783 710
Deposits from interbank business		685 207	532 495	467 419	502 532	475 782
Transferable deposits		92 93 1	111778	110241	111 590	116959
From Switzerland From abroad		23 268 69 663	30 577 81 201	31 980 78 261	34 829 76 761	31 077 85 882
Other deposits		592 276	420717	357 178	390 942	358 823
From Switzerland		77 521	45214	34 407	43 373	34 526
From abroad		514755	375 503	322 771	347 569	324 297
Deposits from customer business		812 209	968 497	1 003 011	1 094 356	1217369
Transferable deposits		413966	593 303	614 059	690 851	792 482
From Switzerland From abroad		292 846	368 017 225 286	395214	439013 251838	489 293 303 189
		121 120 398 243	375 194	218 845 388 952	403 505	424 887
Other deposits From Switzerland		373 202	348 493	365 054	379 044	397 790
From abroad		25041	26701	23 898	24 461	27 097
Debt securities	AF.3	93 323	81687	81 154	81712	80 226
Short-term securities	AF.31	2 642	1 625	2 163	2 595	1 1 2 3
Long-term securities	AF.32	90 68 1	80 062	78 991	79117	79103
Medium-term bank-issued notes		50275	44 451	36 1 18	34 250	30106
Bonds		40 406	35611	42 873	44 867	48 997
Loans	AF.4	53 654	64 386	69 477	74795	81 632
Shares and other equity	AF.51					
Units in collective investment schemes	AF.52					
Insurance and pension schemes	AF.6					
Financial derivatives ¹	AF.7	151 706	74715	98 286	98 156	80 527
Structured products	-	0	0	0	0	0
Other accounts payable	AF.8					
Total						
Financial net worth	BF.90					

¹ Until 2003 (cf. SNB website for data), includes only counterpart entries corresponding to the Swiss National Bank and general government items.

5 Commercial banks

Financial transactions

In CHF millions

	ESA code	2008	2009	2010	2011	2012
		1	2	3	4	5
			-			
Financial assets						
Currency and deposits	F.2	- 310 572	- 21850	- 27 221	138 074	78 436
Currency	F.21	1 701	298	- 1 356	- 166	712
Transferable deposits	F.22	28 045	9513	- 11 770	154 443	88 592
In Switzerland Abroad		28 443 - 398		- 5273 - 6497	147 151 7 292	98 070 9 478
Other deposits	F.29	- 340 318		- 14 095	- 16203	- 9478 - 10868
In Switzerland	1.29	- 4075		9932	- 11 246	- 1 433
Abroad		- 336 243	- 26 952	- 24 027	- 4 957	- 9 435
Debt securities	F.3					
Loans	F.4	– 1 352	10909	33 873	39736	63 526
Domestic borrowers		24 787		18 267	36 162	46 025
Foreign borrowers		- 26 139	- 21 731	15 606	3574	17 501
Shares and other equity	F.51					
Units in collective investment schemes	F.52					
Insurance and pension schemes	F.6					
Financial derivatives	F.7					
Structured products	-					
Other accounts receivable	F.8					
Total						

	ESA code	2008	2009	2010	2011	2012
		1	2	3	4	5
Liabilities						
Currency and deposits	F.2	- 268 134	6 0 8 2	32 227	123769	113 168
Currency	F.21					
Transferable deposits	F.22	74 481	199386	45 129	77016	113 444
Other deposits	F.29	- 342 615	- 193 304	- 12 902	46 753	- 276
Deposits from interbank business		- 318 354	- 153 171	- 25 790	31549	- 15 883
Transferable deposits		- 17 174	17 122	2 545	- 488	5952
From Switzerland		- 404	6169	1 676	1 900	- 3 781
From abroad		- 16770	10953	869	- 2 388	9733
Other deposits		- 301 180	- 170 293	- 28 335	32 037	- 21 835
From Switzerland From abroad		9279	- 32 670	- 9 431	9046	- 8545
From abroad		- 310 459	- 137 623	- 18 904	22 991	- 13 290
Deposits from customer business		50 220	159 253	58 0 17	92 220	129 051
Transferable deposits		91 655	182 264	42 584	77 504	107 492
From Switzerland		45889	75169	28 765	43 866	50 530
From abroad		45 766	107 095	13819	33 638	56962
Other deposits		- 41 435	- 23 011	15 433	14716	21 559
From Switzerland		- 41 849	- 24 665	16970	14021	18775
From abroad		414	1654	- 1 537	695	2 784
Debt securities	F.3					
Loans	F.4	5 680	10732	5 091	5318	6837
Shares and other equity	F.51					
Units in collective investment schemes	F.52					
Insurance and pension schemes	F.6					
Financial derivatives	F.7					
Structured products	-					
Other accounts payable	F.8					
Total						
Net lending/net borrowing	B.9					

6 Investment funds

Stocks of financial assets and liabilities

	ESA code	2008	2009	2010	2011	2012
		1	2	3	4	5
Financial assets						
Currency and deposits	AF.2	12 479	10 860	11934	16 499	16 939
Currency	AF.21					
Transferable deposits In Switzerland Abroad	AF.22	10 377 8 189 2 188	8 881 7 082 1 799	10 187 8 415 1 772	15305 14908 397	15 273 14 885 388
Other deposits In Switzerland Abroad	AF.29	2 102 707 1 395	1 979 1 123 856	1 747 1 206 541	1 194 773 421	1 666 1 391 275
Debt securities	AF.3	188 060	217 822	235 611	253 149	268 060
Short-term securities Domestic issuers Foreign issuers	AF.31	29 609 1 044 28 565	23 583 21 23 562	18 861 5 796 13 065	18 044 1 939 16 105	15 648 2 591 13 057
Long-term securities Domestic issuers Foreign issuers	AF.32	158 451 53 810 104 641	194 239 63 092 131 147	216 750 67 429 149 321	235 105 73 966 161 139	252 412 79 327 173 085
Loans	AF.4					
Domestic borrowers Foreign borrowers						
Shares and other equity	AF.51	84 899	120941	133 013	126576	149 978
Portfolio investments Domestic issuers Foreign issuers		84 899 40 268 44 631	120 941 50 533 70 408	133 013 54 190 78 823	126576 50921 75655	149 978 58 507 91 471
Participating interests In Switzerland Abroad					 	
Units in collective investment schemes	AF.52	36 289	39 25 1	41 839	41674	54 691
Insurance and pension schemes	AF.6					
Financial derivatives	AF.7					
Structured products	-					
Other accounts receivable	AF.8					
Total		321727	388 874	422 397	437 898	489 668

	ESA code	2008	2009	2010	2011	2012
		1	2	3	4	5
Liabilities						
Currency and deposits	AF.2					· .
Debt securities	AF.3					
Short-term securities Long-term securities	AF.31 AF.32	•		· ·		
Loans	AF.4	2867	2 7 5 7	4 129	6 400	8 260
Shares and other equity	AF.51					
Units in collective investment schemes	AF.52	355 956	434 269	475 425	491 433	556561
Insurance and pension schemes	AF.6					
Financial derivatives	AF.7					
Structured products	-					
Other accounts payable	AF.8					
Total		358 823	437 026	479 554	497 833	564821
Financial net worth	BF.90	- 37 096	- 48 152	- 57 157	- 59 935	- 75 153

6 Investment funds

Financial transactions

In CHF millions

ESA sector code: S.123+S.124

	ESA code	2008	2009	2010	2011	2012
		1	2	3	4	5
Financial assets	I	1	1	1	I	
			4.040	4.074	4.505	
Currency and deposits	F.2	- 1 074	- 1619	1074	4 565	440
Currency	F.21					
Transferable deposits	F.22	158	- 1 496	1 306	5118	- 32
In Switzerland Abroad		916 - 758	– 1 107 – 389	1 333 – 27	6 493 - 1 375	- 23 - 9
Other deposits	F.29	- 1 232	- 123	- 232	- 553	472
In Switzerland	1.23	273	416	- 232	- 433	618
Abroad		- 1 505	- 539	- 315	- 120	- 146
Debt securities	F.3					
Loans	F.4					
Domestic borrowers						
Foreign borrowers						
Shares and other equity	F.51					
Units in collective investment schemes	F.52					
Insurance and pension schemes	F.6					
Financial derivatives	F.7					
Structured products	-					
Other accounts receivable	F.8					
Total						

	ESA code	2008	2	009	2010	2011	2012
			1	2	3	4	5
Liabilities							
Currency and deposits	F.2						
Debt securities	F.3						
Loans	F.4		781	- 110	1 372	2 271	1860
Shares and other equity	F.51						
Units in collective investment schemes	F.52						
Insurance and pension schemes	F.6						
Financial derivatives	F.7						
Structured products	-						
Other accounts payable	F.8						
Total							
Net lending/net borrowing	B.9						

7 Other financial intermediaries

Stocks of financial assets and liabilities

In CHF millions

ESA sector code: S.125+S.126+S.127

	ESA code	2008	2009	2010	2011	2012
		1	2	3	4	5
Financial assets						
Currency and deposits	AF.2	64 306	54 245	53 501	58733	75 238
Currency	AF.21					
Transferable deposits In Switzerland Abroad	AF.22	21 910 21 910 	28 006 28 006 	31 103 31 103 	38466 38466 	57 948 57 948
Other deposits In Switzerland Abroad	AF.29	42 396 20 176 22 220	26 239 12 238 14 001	22 398 11 151 11 247	20267 11160 9107	17 290 10 932 6 358
Debt securities	AF.3	39 922	45 730	56 420	51455	53 274
Short-term securities Domestic issuers Foreign issuers	AF.31	6 229 3 344 2 885	9 750 2 889 6 861	14 102 10 385 3 717	12 488 3 348 9 140	12 005 566 11 439
Long-term securities Domestic issuers Foreign issuers	AF.32	33 693 5 217 28 476	35 980 4 422 31 558	42 318 6 668 35 650	38 967 5 963 33 004	41 269 6 370 34 899
Loans	AF.4	333 117	345 316	366 437	380729	394 911
Domestic borrowers Foreign borrowers		86 021 247 096	94 373 250 943	99 421 267 016	102 185 278 544	108 672 286 239
Shares and other equity	AF.51	257 519	348 070	442 184	447 039	458 455
Portfolio investments Domestic issuers Foreign issuers		52 742 29 537 23 205	68 966 38 435 30 531	78 908 48 267 30 641	74 981 46 486 28 495	80 688 49 408 31 280
Participating interests In Switzerland		204 777	279 104	363 276	372 058	377 767
Abroad		204 777	279 104	363 276	372 058	377 767
Units in collective investment schemes	AF.52	44 351	50 121	73 179	72 668	73 927
Insurance and pension schemes	AF.6					
Financial derivatives	AF.7					
Structured products	-	7 481	7 566	6 608	5 692	4762
Other accounts receivable	AF.8					
Total		746 696	851048	998 329	1016316	1 060 567

	ESA code	2008	2009	2010	2011	2012
		1	2	3	4	5
Liabilities						
Currency and deposits	AF.2	524	665	703	908	1 103
Currency Transferable deposits Other deposits	AF.21 AF.22 AF.29	524	665	703	908	1103
Debt securities	AF.3	73914	87 967	92 901	100719	107715
Short-term securities Long-term securities	AF.31 AF.32	 73914	 87 967	 92 901	 100 <i>7</i> 19	 107 715
Loans	AF.4	269 235	271 327	279 658	269 805	284 336
Shares and other equity	AF.51					
Units in collective investment schemes	AF.52	52 190	61 035	87 035	78041	76 224
Insurance and pension schemes	AF.6					
Financial derivatives	AF.7					
Structured products	-	0	0	0	0	0
Other accounts payable	AF.8					
Total						
Financial net worth	BF.90					

7 Other financial intermediaries

Financial transactions

In CHF millions

ESA sector code: S.125+S.126+S.127

	ESA code	2008	2009	2010	2011	2012
		1	2	3	4	5
Financial assets						
Currency and deposits	F.2	9 382	- 9925	353	5 3 2 2	16 600
Currency	F.21					
Transferable deposits	F.22	10 157	6 0 9 6	3 097	7 363	19 482
In Switzerland Abroad		10 157	6 0 9 6	3 097	7 363	19 482
Other deposits	F.29	 – 775	 - 16021	 - 2 744	 - 2 041	 - 2 882
In Switzerland	1.20	- 2 944	- 7 938	- 1 087	- 2 041	- 228
Abroad		2 1 6 9	- 8 083	- 1 657	- 2 050	- 2 654
Debt securities	F.3					
Loans	F.4	11706	10 698	28 935	- 11649	7 020
Domestic borrowers		4 169	8352	5 0 4 8	2 764	6 487
Foreign borrowers		7 537	2 3 4 6	23 887	- 14413	533
Shares and other equity	F.51					
Units in collective investment schemes	F.52					
Insurance and pension schemes	F.6					
Financial derivatives	F.7					
Structured products	_					
Other accounts receivable	F.8					
Total						

	ESA code	2008	2009	2010	2011	2012
		1	2	3	4	5
Liabilities						
Currency and deposits	F.2	240	141	38	205	195
Currency Transferable deposits	F.21 F.22	240	141	38	205	195
Other deposits	F.29					
Debt securities	F.3					
Loans	F.4	20 666	- 2 099	- 14 625	- 20 681	8779
Shares and other equity	F.51					
Units in collective investment schemes	F.52					
Insurance and pension schemes	F.6					
Financial derivatives	F.7					
Structured products	-					
Other accounts payable	F.8					
Total						
Net lending/net borrowing	B.9					

8 Insurance corporations and pension funds

Stocks of financial assets and liabilities

In CHF millions

ESA sector code: S.128+S.129

	ESA code	2008	2009	2010	2011	2012
		1	2	3	4	5
Financial assets						
Currency and deposits	AF.2	63 649	64 400	65 0 26	71652	77 436
Currency	AF.21					
Transferable deposits In Switzerland Abroad	AF.22	33 942 33 942 	44 208 44 208 	43 356 43 356 	52 466 52 466 	58 651 58 651
Other deposits In Switzerland Abroad	AF.29	29 707 26 856 2 851	20 192 17 417 2 775	21 670 20 377 1 293	19 186 17 566 1 620	18 785 17 792 993
Debt securities	AF.3	334 313	322 823	318 703	322 488	333 772
Short-term securities Domestic issuers Foreign issuers	AF.31	7 671 1 310 6 361	13 456 24 13 432	10 936 2 394 8 542	6231 339 5892	11 219 120 11 099
Long-term securities Domestic issuers Foreign issuers	AF.32	326 642 134 775 191 867	309 367 122 165 187 202	307 767 122 731 185 036	316 257 121 280 194 977	322 553 125 125 197 428
Loans	AF.4	60 604	63 109	62 0 1 2	61588	61731
Domestic borrowers Foreign borrowers		40 408 20 196	40 500 22 609	40 580 21 432	41 201 20 387	40 709 21 022
Shares and other equity	AF.51	179 277	216768	220 355	224 408	245 545
Portfolio investments Domestic issuers Foreign issuers		82 407 41 351 41 056	100 665 49 612 51 053	100 964 52 209 48 755	92 212 46 660 45 552	107 818 53 115 54 703
Participating interests In Switzerland		96 870 	116 103 	119391 	132 196 	137 727
Abroad		96 870	116103	119391	132 196	137 727
Units in collective investment schemes	AF.52	256 775	325 678	370 456	383 673	420 047
Insurance and pension schemes	AF.6	14 751	8792	7 192	9670	7 426
Financial derivatives	AF.7					
Structured products	-	7 208	6 6 4 9	6 0 6 9	4845	4 338
Other accounts receivable	AF.8					
Total		916 577	1008219	1 049 813	1078324	1 150 295

	ESA code	2008	2009	2010	2011	2012
		1	2	3	4	5
Liabilities						
Currency and deposits	AF.2		•			
Debt securities	AF.3	3 635	4932	6 052	7 455	9 255
Short-term securities Long-term securities	AF.31 AF.32	 3 635	 4 932	 6 052	 7 455	 9255
Loans	AF.4	16 430	14 089	20 885	13888	14312
Shares and other equity	AF.51					
Units in collective investment schemes	AF.52					
Insurance and pension schemes	AF.6	898 333	923 460	941 307	969 376	1 008 978
Non-life insurance technical reserves Life insurance entitlements Pension entitlements	AF.61 AF.62 AF.63	98 167 101 375 698 791	100 341 103 103 720 016	98 953 102 718 739 636	101 501 102 115 765 760	104 276 103 930 800 772
Financial derivatives	AF.7					
Structured products	-					
Other accounts payable	AF.8					
Total						
Financial net worth	BF.90					

8 Insurance corporations and pension funds

Financial transactions

In CHF millions

ESA sector code: S.128+S.129

	ESA code	2008	2009	2010	2011	2012
		1	2	3	4	5
Financial assets						
Currency and deposits	F.2	- 781	773	801	6 6 3 9	5 800
Currency	F.21					
Transferable deposits In Switzerland Abroad	F.22	10 084 10 084 	10266 10266 	- 852 - 852 	9110 9110 	6 185 6 185
Other deposits In Switzerland Abroad	F.29	- 10 865 - 8 202 - 2 663	- 9493 - 9439 - 54	1 653 2 960 – 1 307	- 2 471 - 2 811 340	- 385 226 - 611
Debt securities	F.3					
Loans	F.4	- 5 272	3 5 4 9	468	- 595	422
Domestic borrowers Foreign borrowers		– 531 – 4 741	92 3 457	80 388	621 – 1 216	- 492 914
Shares and other equity	F.51					
Units in collective investment schemes	F.52					
Insurance and pension schemes	F.6	- 771	- 447	- 406	- 138	- 660
Financial derivatives	F.7					
Structured products	-					
Other accounts receivable	F.8					
Total						

	ESA code	2008	2009	2010	2011	2012
				_		_
		1	2	3	4	5
Liabilities						
Currency and deposits	F.2					
Debt securities	F.3					
Loans	F.4	- 4 148	- 2 094	7 694	- 6 790	490
Shares and other equity	F.51					
Units in collective investment schemes	F.52					
Insurance and pension schemes	F.6	11 102	27 921	25 534	30 355	31218
Non-life insurance technical reserves	F.61	- 13 178	2174	- 1 388	2 548	2775
Life insurance entitlements Pension entitlements	F.62 F.63	- 3 427 27 707	1728	- 385 27 307	- 603 28 410	1 815 26 628
Pension entitlements	F.03	27707	24019	27307	28410	20.028
Financial derivatives	F.7					
Structured products	-					
Other accounts payable	F.8					
Total						
Net lending/net borrowing	B.9					

9 General government

Stocks of financial assets and liabilities

	ESA code	2008	2009	2010	2011	2012
		1	2	3	4	5
Financial assets						
Currency and deposits	AF.2	31 398	33 3 15	32 249	33 581	38 140
Currency	AF.21	187	179	326	126	135
Transferable deposits In Switzerland Abroad	AF.22	15 400 15 400 0	20927 20927 0	19 995 19 995 0	24578 24578 0	32 213
Other deposits In Switzerland Abroad	AF.29	15811 15811 0	12 209 12 209 0	11 928 11 928 0	8877 8877 0	
Debt securities	AF.3	22 541	17 542	18 328	19 164	20 118
Short-term securities	AF.31	0	0	0	0	0
Long-term securities Domestic issuers Foreign issuers	AF.32	22 541 6 733 15 808	17 542 6 618 10 924	18 328 7 249 11 079	19 164 9 690 9 474	20 118 10 332 9 786
Loans	AF.4	20 268	24537	27 233	26950	27 753
Domestic borrowers Foreign borrowers		19 987 281	24 254 283	26 964 269	26 408 542	
Shares and other equity	AF.51	106 687	117917	96 115	104 392	114 470
Portfolio investments Domestic issuers Foreign issuers		4 773 408 4 365	4 657 483 4 174	4 151 493 3 658	3674 490 3184	4 035 589 3 446
Participating interests In Switzerland Excluding share in SNB equity capital Share in SNB equity capital Abroad		101 914 100 990 42 566 58 424 924	113 260 112 342 46 465 65 877 918	91 964 90 920 46 717 44 203 1 044	100 718 99 914 46 376 53 538 804	110 435 109 540 50 551 58 989 895
Units in collective investment schemes	AF.52	1 852	2810	2 764	2 868	5 031
Insurance and pension schemes	AF.6					
Financial derivatives	AF.7	1 039	201	728	276	387
Structured products	-	0	0	0	0	0
Other accounts receivable	AF.8	44 9 1 2	42 920	44 662	44 979	46 495
Total		228 697	239 242	222 079	232 210	252 394

	ESA code	2008	2009	2010	2011	2012
		1	2	3	4	5
Liabilities						
Currency and deposits	AF.2	8062	7 481	7 783	8 186	8840
Currency Transferable deposits Other deposits	AF.21 AF.22 AF.29	2 664 1 199 4 199	2 713 1 813 2 955	2 764 1 913 3 106	2 832 2 199 3 155	2 903 2 907 3 030
Debt securities	AF.3	138 08 1	128 294	125 779	132 409	136 094
Short-term securities Long-term securities	AF.31 AF.32	10670 127411	6947 121347	9 181 116 598	10610 121799	13 006 123 088
Loans	AF.4	79 576	78 362	81 248	78 304	80 535
Shares and other equity	AF.51					
Units in collective investment schemes	AF.52					
Insurance and pension schemes	AF.6	16 653	10 669	9 0 2 4	11 455	9 135
Financial derivatives	AF.7	512	566	824	687	532
Structured products	-					
Other accounts payable	AF.8	55961	57 837	60 085	59 172	61 278
Total		298 845	283 209	284 743	290 213	296 4 14
Financial net worth	BF.90	- 70 148	- 43 967	- 62 664	- 58 003	- 44 020

9 General government

Financial transactions

In CHF millions

	ESA code	2008	2009	2010	2011	2012
		1	2	3	4	5
Financial assets						
Currency and deposits	F.2	- 1864	1917	- 1 066	1 332	4 559
Currency	F.21	40	- 8	147	- 200	9
Transferable deposits In Switzerland Abroad	F.22	3 215 3 215 0	5 527 5 527 0	- 932 - 932 0	4 583 4 583 0	7 635 7 635 0
Other deposits In Switzerland Abroad	F.29	- 5 119 581 - 5 700	- 3 602 - 3 602 0	- 281 - 281 0	- 3 051 - 3 051 0	- 3 085 - 3 085 0
Debt securities	F.3	8 468	- 6 624	1 576	652	738
Short-term securities	F.31	0	0	0	0	0
Long-term securities Domestic issuers Foreign issuers	F.32	8 468 - 504 8 972	- 6624 - 151 - 6473	1 576 612 964	652 2 320 – 1 668	738 630 108
Loans	F.4	2 169	4 2 6 9	2 696	- 283	803
Domestic borrowers Foreign borrowers		2 175 - 6	4267 2	2 710 - 14	- 556 273	776 27
Shares and other equity	F.51	- 509	348	- 1 147	517	2 2 1 5
Portfolio investments Domestic issuers Foreign issuers		- 23 125 - 148	- 1 073 - 4 - 1 069	– 577 9 – 586	- 95 52 - 147	48 29 19
Participating interests In Switzerland Excluding share in SNB equity capital Share in SNB equity capital Abroad		- 486 - 449 - 163 - 286 - 37	1 421 1 427 1 597 - 170 - 6	- 570 - 696 - 696 0 126	612 852 852 0 – 240	2 167 2 076 2 076 0 91
Units in collective investment schemes	F.52	- 700	310	55	257	1717
Insurance and pension schemes	F.6					
Financial derivatives	F.7					
Structured products	-	0	0	0	0	0
Other accounts receivable	F.8	- 11 662	- 1992	1 742	317	1516
Total		- 4 098	- 1772	3 856	2 792	11 548

	ESA code	2008	2009	2010	2011	2012
		1	2	3	4	5
Liabilities						
Currency and deposits	F.2	896	- 581	302	403	654
Currency Transferable deposits Other deposits	F.21 F.22 F.29	71 337 488	49 614 – 1 244	51 100 151	68 286 49	71 708 – 125
Debt securities	F.3	- 4 405	- 10616	- 3 157	831	3 5 6 7
Short-term securities Long-term securities	F.31 F.32	1 614 - 6 019	- 3 723 - 6 893	2 234 - 5 391	1 429 - 598	2396 1171
Loans	F.4	- 703	- 1214	2 886	- 2 944	2 2 3 1
Shares and other equity	F.51					
Units in collective investment schemes	F.52					
Insurance and pension schemes	F.6	- 879	- 472	- 476	- 185	- 736
Financial derivatives	F.7					
Structured products	-					
Other accounts payable	F.8	- 11 419	1876	2 248	- 913	2 106
Total		- 16510	- 11 007	1 803	- 2808	7 822
Net lending/net borrowing	B.9	12412	9 235	2 053	5 600	3726

10 Central government

Stocks of financial assets and liabilities

	ESA code	2008	2009	2010	2011	2012
		1	2	3	4	5
Financial assets						
Currency and deposits	AF.2	10 104	8 3 7 0	7 851	9 0 05	12 675
Currency	AF.21	3	8	6	6	6
Transferable deposits In Switzerland Abroad	AF.22	2 539 2 539 0	4 195 4 195 0	2 496 2 496 0	6 590 6 590 0	10 430 10 430 0
Other deposits In Switzerland Abroad	AF.29	7 562 7 562 0	4 167 4 167 0	5 349 5 349 0	2 409 2 409 0	2 239 2 239 0
Debt securities	AF.3	6 166	129	263	294	280
Short-term securities	AF.31	0	0	0	0	0
Long-term securities Domestic issuers Foreign issuers	AF.32	6 166 266 5 900	129 129 0	263 263 0	294 294 0	280 280 0
Loans	AF.4	9911	11535	13 869	12 629	11 627
Domestic borrowers Foreign borrowers		9 630 281	11 252 283	13 600 269	12 087 542	11 058 569
Shares and other equity	AF.51	45 394	50 509	44 358	46 0 37	50 044
Participating interests in Switzerland Excluding share in SNB equity capital Share in SNB equity capital		44 470 24 995 19 475	49 591 27 632 21 959	43 314 28 580 14 734	45 233 27 387 17 846	49 149 29 486 19 663
Participating interests abroad		924	918	1 044	804	895
Units in collective investment schemes	AF.52	0	0	0	0	0
Insurance and pension schemes	AF.6					
Financial derivatives	AF.7	49	26	8	153	102
Structured products	-	0	0	0	0	0
Other accounts receivable	AF.8	6 887	5 489	6 764	6 308	6 669
Total		78 5 1 1	76 058	73 113	74 426	81 397

	ESA code	2008	2009	2010	2011	2012
		1	2	3	4	5
Liabilities						
Currency and deposits	AF.2	8062	7 481	7 783	8 186	8 8 4 0
Currency Transferable deposits Other deposits	AF.21 AF.22 AF.29	2 664 1 199 4 199	2 713 1 813 2 955	2 764 1 913 3 106	2 832 2 199 3 155	2 903 2 907 3 030
Debt securities	AF.3	113 252	103936	102 127	106979	108720
Short-term securities Long-term securities	AF.31 AF.32	10670 102582	6 947 96 989	9 181 92 946	10610 96369	13 006 95 714
Loans	AF.4	11 033	11 579	12 917	12824	12411
Shares and other equity	AF.51					
Units in collective investment schemes	AF.52					
Insurance and pension schemes	AF.6	1902	1877	1 832	1 785	1 709
Financial derivatives	AF.7	432	397	777	568	399
Structured products	-					
Other accounts payable	AF.8	20 127	18795	19 295	17 067	17 436
Total		154808	144 065	144 731	147 409	149 515
Financial net worth	BF.90	- 76 297	- 68 007	- 71 618	- 72 983	- 68 118

10 Central government

Financial transactions

In CHF millions

ESA	sector	code:	S.1311

	ESA code	2008	2009	2010	2011	2012
		1	2	3	4	5
Financial assets						
Currency and deposits	F.2	- 654	- 1734	- 519	1 154	3 670
Currency	F.21	0	5	- 2	0	0
Transferable deposits	F.22	755	1 656	- 1 699	4 0 9 4	3840
In Switzerland		755	1 656	- 1 699	4 0 9 4	3 840
Abroad		0	0	0	0	0
Other deposits	F.29	- 1 409	- 3 395	1 182	- 2940	- 170
In Switzerland		4 291	- 3 395	1 182	- 2 940	- 170
Abroad		- 5 700	0	0	0	0
Debt securities	F.3	5 037	- 7 251	134	31	- 14
Short-term securities	F.31	0	0	0	0	0
Long-term securities	F.32	5037	- 7 251	134	31	- 14
Domestic issuers		- 891	- 137	134	31	- 14
Foreign issuers		5 928	-7114	0	0	0
Loans	F.4	- 764	1624	2 334	- 1 240	- 1 002
Domestic borrowers		- 758	1 622	2 348	- 1 513	- 1 029
Foreign borrowers		- 6	2	- 14	273	27
Shares and other equity	F.51	- 132	272	126	- 240	91
Participating interests in Switzerland		- 95	278	0	0	0
Excluding share in SNB equity capital			335	0	0	0
Share in SNB equity capital		- 95	- 57	0	0	0
Participating interests abroad		- 37	- 6	126	- 240	91
Units in collective investment schemes	F.52	0	0	0	0	0
Insurance and pension schemes	F.6					
Financial derivatives	F.7					
Structured products	-	0	0	0	0	0
Other accounts receivable	F.8	7	- 1 398	1 275	- 456	361
Total		3 494	- 8 487	3 350	- 751	3 106

	ESA code	2008	2009	2010	2011	2012
		1	2	3	4	5
	I	1		1	1	1
Liabilities						
Currency and deposits	F.2	896	- 581	302	403	654
Currency	F.21	71	49	51	68	71
Transferable deposits	F.22	337	614	100	286	708
Other deposits	F.29	488	- 1 244	151	49	– 125
Debt securities	F.3	- 1635	- 10 039	- 2 348	- 60	1 637
Short-term securities	F.31	1614	- 3723	2 2 3 4	1 429	2 3 9 6
Long-term securities	F.32	- 3 249	-6316	- 4 582	- 1 489	- 759
Loans	F.4	2 090	546	1 338	- 93	- 413
Shares and other equity	F.51					
Units in collective investment schemes	F.52					
Insurance and pension schemes	F.6	- 108	- 25	- 70	- 47	- 76
Financial derivatives	F.7					
Structured products	-					
Other accounts payable	F.8	- 2 603	- 1 332	500	- 2 228	369
Total		- 1 360	- 11 431	- 278	- 2 025	2 171
Net lending/net borrowing	B.9	4854	2944	3 628	1274	935

11 Cantons

Stocks of financial assets and liabilities

	ESA code	2008	2009	2010	2011	2012
		1	2	3	4	5
Financial assets						
Currency and deposits	AF.2	10 576	11729	12 223	10 632	11 231
Currency	AF.21	95	84	227	60	78
Transferable deposits In Switzerland Abroad	AF.22	5 195 5 195 0	7 382 7 382 0	8 109 8 109 0	7 166 7 166 0	8 964 8 964 0
Other deposits In Switzerland Abroad	AF.29	5 286 5 286 0	4 263 4 263 0	3 887 3 887 0	3 406 3 406 0	2 189 2 189 0
Debt securities	AF.3	1 932	2 096	1 865	2800	2 852
Short-term securities	AF.31	0	0	0	0	0
Long-term securities Domestic issuers Foreign issuers	AF.32	1 932 	2 096 	1 865 	2 800 	2 852
Loans	AF.4	4 990	7 603	7 487	7674	9 308
Domestic borrowers Foreign borrowers						
Shares and other equity	AF.51	52 538	57956	42 950	49 995	55 461
Excluding share in SNB equity capital Share in SNB equity capital		13 589 38 949	14038 43918	13 481 29 469	14303 35692	16 135 39 326
Units in collective investment schemes	AF.52					
Insurance and pension schemes	AF.6					
Financial derivatives	AF.7					
Structured products	-					
Other accounts receivable	AF.8	19 626	19 435	19 674	20 139	20 836
Total		89 662	98819	84 199	91240	99 688

	ESA code	2008	2009	2010	2011	2012
		1	2	3	4	5
Liabilities						
Currency and deposits	AF.2					
Debt securities	AF.3	15942	14990	14876	15 484	17 528
Short-term securities Long-term securities	AF.31 AF.32	 15942	 14990	 14 876	 15484	 17528
Loans	AF.4	32 995	30 145	29 047	27 661	29 325
Shares and other equity	AF.51					
Units in collective investment schemes	AF.52					
Insurance and pension schemes	AF.6	13 105	8 0 5 3	6 571	8 469	6 604
Financial derivatives	AF.7					
Structured products	-					
Other accounts payable	AF.8	16994	19 187	20 123	20810	22 047
Total		79 036	72 375	70 617	72 424	75 504
Financial net worth	BF.90	10 626	26 444	13 582	18816	24 184

11 Cantons

Financial transactions

	ESA code	2008	2009	2010	2011	2012
		1	2	3	4	5
Financial assets						
Currency and deposits	F.2	- 783	1 153	494	- 1 591	599
Currency	F.21	28	- 11	143	- 167	18
Transferable deposits In Switzerland Abroad	F.22	1 491 1 491 0	2 187 2 187 0	727 727 0	- 943 - 943 0	1 798 1 798 0
Other deposits In Switzerland Abroad	F.29	- 2 302 - 2 302 0	- 1 023 - 1 023 0	- 376 - 376 0	- 481 - 481 0	- 1 217 - 1 217 0
Debt securities	F.3	273	164	- 231	935	52
Short-term securities	F.31	0	0	0	0	0
Long-term securities Domestic issuers Foreign issuers	F.32	273 	164 	– 231 	935 	52
Loans	F.4	2 668	2613	- 116	187	1 634
Domestic borrowers Foreign borrowers						
Shares and other equity	F.51	- 299	336	- 557	822	1 832
Excluding share in SNB equity capital Share in SNB equity capital		– 108 – 191	449 - 113	- 557 0	822 0	1 832 0
Units in collective investment schemes	F.52					
Insurance and pension schemes	F.6					
Financial derivatives	F.7					
Structured products	_					
Other accounts receivable	F.8	- 9 972	- 191	239	465	697
Total		- 8 113	4075	- 171	818	4814

	ESA code	2008	2009	2010	2011	2012
		1	2	3	4	5
Liabilities						
Currency and deposits	F.2					
Debt securities	F.3	- 2 413	- 990	- 73	177	2 0 6 9
Short-term securities Long-term securities	F.31 F.32	 - 2 413	 - 990	- 73	 177	 2 069
Loans	F.4	- 2 042	- 2850	- 1 098	- 1 386	1 664
Shares and other equity	F.51					
Units in collective investment schemes	F.52					
Insurance and pension schemes	F.6	- 761	- 122	- 376	- 103	- 514
Financial derivatives	F.7					
Structured products	_					
Other accounts payable	F.8	- 7 762	2 193	936	687	1 237
Total		- 12978	- 1769	- 611	- 625	4 4 5 6
Net lending/net borrowing	B.9	4865	5844	440	1 4 4 3	358

12 Municipalities

Stocks of financial assets and liabilities

	ESA code	2008	2009	2010	2011	2012
		1	2	3	4	5
Financial assets						
Currency and deposits	AF.2	9 128	10 186	10 107	10 481	9 993
Currency	AF.21	89	87	93	60	51
Transferable deposits In Switzerland Abroad	AF.22	6 869 6 869 0	8 805 8 805 0	8 936 8 936 0	9768 9768 0	9 386 9 386 0
Other deposits In Switzerland Abroad	AF.29	2 170 2 170 0	1 294 1 294 0	1 078 1 078 0	653 653 0	556 556 0
Debt securities	AF.3	2 186	2 303	2 704	3 094	3 500
Short-term securities	AF.31	0	0	0	0	0
Long-term securities	AF.32	2 186	2 303	2 704	3 0 9 4	3 500
Domestic issuers Foreign issuers		·· ··				
Loans	AF.4	1 530	1723	1 828	1632	1779
Domestic borrowers Foreign borrowers						
Shares and other equity	AF.51	3 982	4 7 9 5	4 656	4 686	4 930
Units in collective investment schemes	AF.52					
Insurance and pension schemes	AF.6					
Financial derivatives	AF.7					
Structured products	-					
Other accounts receivable	AF.8	13 847	13 349	13 473	13 593	13 746
Total		30 673	32 356	32 768	33 486	33 948

	ESA code	2008	2009	2010	2011	2012
		1	2	3	4	5
Liabilities						
Currency and deposits	AF.2					
Debt securities	AF.3	8 8 8 7	9368	8776	9946	9846
Short-term securities Long-term securities	AF.31 AF.32	 8 887	 9368	 8 776	 9946	 9846
Loans	AF.4	30 839	30 448	31 247	31075	31784
Shares and other equity	AF.51					
Units in collective investment schemes	AF.52					
Insurance and pension schemes	AF.6	1646	739	621	1 201	822
Financial derivatives	AF.7					
Structured products	_					
Other accounts payable	AF.8	18043	19 260	20 305	20970	21471
Total		59 4 15	59815	60 949	63 192	63 923
Financial net worth	BF.90	- 28742	- 27 459	- 28 181	- 29 706	- 29 975

12 Municipalities

Financial transactions

	ESA code	2008	2009	2010	2011	2012
		1	2	3	4	5
Financial assets						
Currency and deposits	F.2	1 237	1 058	- 79	374	- 488
Currency	F.21	12	- 2	6	- 33	- 9
Transferable deposits In Switzerland Abroad	F.22	931 931 0	1 936 1 936 0	131 131 0	832 832 0	- 382 - 382 0
Other deposits In Switzerland Abroad	F.29	294 294 0	- 876 - 876 0	- 216 - 216 0	- 425 - 425 0	- 97 - 97 0
Debt securities	F.3	- 30	117	401	390	406
Short-term securities	F.31	0	0	0	0	0
Long-term securities Domestic issuers Foreign issuers	F.32	– 30 	117 	401	390 	406
Loans	F.4	81	193	105	- 196	147
Domestic borrowers Foreign borrowers						
Shares and other equity	F.51	- 55	813	- 139	30	244
Units in collective investment schemes	F.52					
Insurance and pension schemes	F.6					
Financial derivatives	F.7					
Structured products	-					
Other accounts receivable	F.8	75	- 498	124	120	153
Total		1 308	1 683	412	718	462

	ESA code	2008	2009	2010	2011	2012
		1	2	3	4	5
Liabilities						
Currency and deposits	F.2		•			
Debt securities	F.3	- 357	413	- 736	714	- 139
Short-term securities Long-term securities	F.31 F.32	 - 357	 413	 - 736	 714	 – 139
Loans	F.4	- 40	- 391	799	- 172	709
Shares and other equity	F.51					
Units in collective investment schemes	F.52					
Insurance and pension schemes	F.6	– 10	- 325	- 30	- 35	- 146
Financial derivatives	F.7					
Structured products	-					
Other accounts payable	F.8	510	1217	1 045	665	501
Total		103	914	1 078	1 172	925
Net lending/net borrowing	B.9	1 205	769	- 666	- 454	- 463

13 Social security funds

Stocks of financial assets and liabilities

In CHF millions

	ESA code	2008	2009	2010	2011	2012
		1	2	3	4	5
Financial assets						
Currency and deposits	AF.2	1 590	3 0 3 0	2 068	3 463	4 2 4 1
Currency	AF.21	0	0	0	0	0
Transferable deposits	AF.22	797	545	454	1 054	3 433
In Switzerland		797	545	454	1 054	3 433
Abroad		0	0	0	0	0
Other deposits In Switzerland	AF.29	793 793	2 485 2 485	1 614 1 614	2 409 2 409	808 808
Abroad		/93	2 485 0	1014	2 409 0	808 0
		-	-	-	-	-
Debt securities	AF.3	12 257	13014	13 496	12976	13 486
Short-term securities	AF.31	0	0	0	0	0
Long-term securities	AF.32	12 257	13014	13 496	12976	13 486
Domestic issuers		2 349	2 0 9 0	2 4 1 7	3 502	3 700
Foreign issuers		9 908	10924	11 079	9474	9 786
Loans	AF.4	3 837	3676	4 0 4 9	5015	5 039
Domestic borrowers						
Foreign borrowers						
Shares and other equity	AF.51	4773	4 657	4 151	3674	4 035
Portfolio investments in Switzerland		408	483	493	490	589
Portfolio investments abroad		4 365	4174	3 658	3 184	3 446
Units in collective investment schemes	AF.52	1 852	2810	2 764	2868	5 031
Insurance and pension schemes	AF.6					
Financial derivatives	AF.7	990	175	720	123	285
Structured products	-	0	0	0	0	0
Other accounts receivable	AF.8	4 552	4 6 4 7	4 751	4939	5 244
Total		29 851	32 009	31 999	33 058	37 361

	ESA code	2008	2009	2010	2011	2012
		1	2	3	4	5
Liabilities						
Currency and deposits	AF.2					
Debt securities	AF.3	0	0	0	0	0
Short-term securities	AF.31	0	0	0	0	0
Long-term securities	AF.32	0	0	0	0	0
Loans	AF.4	4709	6 190	8 0 37	6744	7015
Shares and other equity	AF.51					
Units in collective investment schemes	AF.52					
Insurance and pension schemes	AF.6					
Financial derivatives	AF.7	80	169	47	119	133
Structured products	-					
Other accounts payable	AF.8	797	595	362	325	324
Total		5 586	6954	8 446	7 188	7 472
Financial net worth	BF.90	24 265	25 055	23 553	25870	29 889

13 Social security funds

Financial transactions

In CHF millions

	ESA code	2008	2009	2010	2011	2012
		1	2	3	4	5
Financial assets						
Currency and deposits	F.2	- 1 664	1 440	- 962	1 395	778
Currency	F.21	0	0	0	0	0
Transferable deposits In Switzerland	F.22	38 38	– 252 – 252	– 91 – 91	600 600	2 379 2 379
Abroad		0	0	0	0	0
Other deposits In Switzerland	F.29	– 1 702 – 1 702	1 692 1 692	– 871 – 871	795 795	- 1 601 - 1 601
Abroad		0	0	0	0	0
Debt securities	F.3	3 188	346	1 272	- 704	294
Short-term securities	F.31	0	0	0	0	0
Long-term securities Domestic issuers Foreign issuers	F.32	3 188 144 3 044	346 - 295 641	1 272 308 964	- 704 964 - 1 668	294 186 108
Loans	F.4	184	- 161	373	966	24
Domestic borrowers Foreign borrowers						
Shares and other equity	F.51	- 23	- 1073	- 577	- 95	48
Portfolio investments in Switzerland Portfolio investments abroad		125 - 148	- 4 - 1 069	9 - 586	52 - 147	29 19
Units in collective investment schemes	F.52	- 700	310	55	257	1717
Insurance and pension schemes	F.6					
Financial derivatives	F.7					
Structured products	-	0	0	0	0	0
Other accounts receivable	F.8	- 1 772	95	104	188	305
Total		- 787	957	265	2 007	3 166

	ESA code	2008	2009	2010	2011	2012
		1	2	3	4	5
Liabilities						
Currency and deposits	F.2					
Debt securities	F.3	0	0	0	0	0
Short-term securities	F.31	0	0	0	0	0
Long-term securities	F.32	0	0	0	0	0
Loans	F.4	- 711	1 481	1 847	- 1 293	271
Shares and other equity	F.51					
Units in collective investment schemes	F.52					
Insurance and pension schemes	F.6					
Financial derivatives	F.7					
Structured products	-					
Other accounts payable	F.8	- 1564	- 202	- 233	- 37	- 1
Total		- 2 275	1 279	1 614	- 1 330	270
Net lending/net borrowing	B.9	1 488	- 322	- 1 349	3 337	2 896

14 Households and NPISHs

Stocks of financial assets and liabilities

In CHF millions

ESA sector code: S.14+S.15

	ESA code	2008	2009	2010	2011	2012
		1	2	3	4	5
Financial assets						
Currency and deposits	AF.2	522 952	549 569	585 915	628 473	671 532
Currency	AF.21	27 296	28443	30 754	33 786	37 721
Transferable deposits In Switzerland Abroad	AF.22	152 627 152 627 	182 087 182 087 	199 898 199 898 	219546 219546 	239 456 239 456
Other deposits In Switzerland Abroad	AF.29	343 029 295 143 47 886	339 039 310 137 28 902	355 263 331 634 23 629	375 141 354 172 20 969	394 355 378 083 16 272
Debt securities	AF.3	143 169	147 553	127 276	118835	115 884
Short-term securities	AF.31	6 559	2 0 5 8	1 055	811	572
Domestic issuers		2 629	960	425	225	78
Foreign issuers		3 930	1 098	630	586	494
Long-term securities	AF.32	136 610	145 495	126 221	118024	115312
Domestic issuers Medium-term bank-issued notes		62 949 46 051	59 151 40 757	51 153 32 869	50 232 30 849	47 630 27 178
Bonds		16 898	18394	18 284	19383	20 452
Foreign issuers		73 661	86344	75 068	67 792	67 682
Loans	AF.4					
Shares and other equity	AF.51	168 914	211740	214815	213922	226 647
Domestic issuers		135 150	164 527	166 365	154 283	165 786
Foreign issuers		33 764	47213	48 450	59639	60 861
Units in collective investment schemes	AF.52	161 546	180 425	182 286	166 999	179 860
Insurance and pension schemes	AF.6	793 520	815 428	834 110	858 035	890 223
Non-life insurance technical reserves	AF.61	62 983	64 060	65 444	66461	65 323
Life insurance entitlements	AF.62	101 375	103 103	102 718	102 115	103 930
Pension entitlements	AF.63	629 162	648265	665 948	689459	720 970
Financial derivatives	AF.7					
Structured products	-	28 098	28872	28 042	24342	23712
Other accounts receivable	AF.8					
Total		1818199	1 933 587	1 972 444	2010606	2 107 858

	ESA code	2008	2009	2010	2011	2012
		1	2	3	4	5
Liabilities						
Currency and deposits	AF.2					
Debt securities	AF.3	0	0	0	0	0
Loans	AF.4	622 432	644 933	675 156	704 130	731 298
Mortgages		579981	604 435	632 259	660 496	687 531
Consumer loans		15 183	15388	15303	15598	15636
Other loans		27 268	25110	27 594	28036	28131
Shares and other equity	AF.51	0	0	0	0	0
Units in collective investment schemes	AF.52					
Insurance and pension schemes	AF.6					
Financial derivatives	AF.7					
Structured products	-					
Other accounts payable ¹	AF.8	9 0 3 0	9 2 2 1	8 557	8722	9 548
Total		631462	654 154	683713	712852	740 846
Financial net worth	BF.90	1 186 737	1 279 433	1 288 731	1 297 754	1367012

¹ Includes only counterpart entries corresponding to general government sector.

14 Households and NPISHs

Financial transactions

In CHF millions

ESA sector code: S.14+S.15

	ESA code	2008	2009	2010	2011	2012
		1	2	3	4	5
Financial assets						
Currency and deposits	F.2	1 409	26948	40 605	42 852	43 570
Currency	F.21	2 1 1 0	1147	2311	3 0 3 2	3 935
Transferable deposits In Switzerland Abroad	F.22	8 386 8 386 	29 458 29 458 	19379 19379 	19715 19715 	20 160 20 160
Other deposits	F.29	-9087	-3657	18915	20 105	19475
In Switzerland		- 3 591	15038	21 906	22 569	23 940
Abroad		- 5 496	- 18695	- 2 991	- 2 464	- 4 465
Debt securities	F.3	13014	3 640	- 13 580	- 8 695	- 5 160
Short-term securities	F.31	1 538	- 4 491	- 900	- 235	- 233
Domestic issuers		1 790	- 1 669	- 535	- 200	- 147
Foreign issuers		- 252	- 2822	- 365	- 35	- 86
Long-term securities	F.32	11 476	8131	- 12 680	- 8 460	- 4 927
Domestic issuers Medium-term bank-issued notes		11 997 8 929	- 4087 - 5294	– 8 150 – 7 888	- 1 692 - 2 020	- 2 661 - 3 671
Bonds		3 068	1 207	- 262	328	1 010
Foreign issuers		- 521	12218	- 4 530	- 6768	- 2 266
Loans	F.4					
Shares and other equity	F.51	2 062	8 199	4 988	3866	- 13 678
Domestic issuers		2 582	2 883	1 640	5 766	- 9 223
Foreign issuers		- 520	5316	3 3 4 8	- 1 900	- 4 455
Units in collective investment schemes	F.52	1 654	3 685	6 65 1	- 10 349	2 466
Insurance and pension schemes	F.6	28 622	29 665	31 164	31703	30 300
Non-life insurance technical reserves	F.61	1 761	1 077	1 384	1017	- 1 138
Life insurance entitlements	F.62	- 3 427	1 728	- 385	- 603	1815
Pension entitlements	F.63	30 288	26860	30 165	31 289	29 623
Financial derivatives	F.7					
Structured products	-	- 6 636	1 0 2 7	1 451	- 1766	- 1 677
Other accounts receivable	F.8					
Total		40 125	73 164	71 279	57 611	55 821

	ESA code	2008	2009	2010	2011	2012
		1	2	3	4	5
Liabilities						
Currency and deposits	F.2					
Debt securities	F.3	0	0	0	0	0
Loans	F.4	11457	22 501	30 223	28974	27 168
Mortgages		15372	24 454	27 824	28 237	27 035
Consumer loans		381	205	- 85	295	38
Other loans		- 4 296	- 2158	2 484	442	95
Shares and other equity	F.51	0	0	0	0	0
Units in collective investment schemes	F.52					
Insurance and pension schemes	F.6					
Financial derivatives	F.7					
Structured products	-					
Other accounts payable ¹	F.8	1 059	191	- 664	165	826
Total		12516	22 692	29 559	29 139	27 994
Net lending/net borrowing	B.9	27 609	50 472	41 720	28472	27 827

¹ Includes only counterpart entries corresponding to general government sector.

15 Total domestic

Stocks of financial assets and liabilities

In CHF millions ESA sector code: S.1

	ESA code	2008	2009	2010	2011	2012
		1	2	3	4	5
Financial assets						
Monetary gold	AF.11	30 862	38 186	43 988	49 380	50 772
SDRs	AF.12	245	5 556	4 670	4621	4 2 4 9
Currency and deposits	AF.2	1 533 872	1 458 867	1 406 135	1682124	1 905 350
Currency	AF.21	42 104	43 205	44 111	47 358	52 410
Transferable deposits In Switzerland Abroad	AF.22	474 338 403 559 70 779	569 548 503 421 66 127	583 082 526 842 56 240	844 596 753 036 91 560	1 084 670 947 310 137 360
Other deposits In Switzerland Abroad	AF.29	1 017 430 479 986 537 444	846 114 424 159 421 955	778 942 449 569 329 373	790 170 460 755 329 415	768 270 473 376 294 894
Debt securities	AF.3	1 002 051	1 103 91 1	1 2 1 3 5 5 6	1 177 323	1 269 790
Short-term securities Domestic issuers Foreign issuers	AF.31	108 014 33 911 74 103	112 696 30 863 81 833	120 227 80 003 40 224	61 985 16 499 45 486	58 782 7 063 51 719
Long-term securities Domestic issuers Foreign issuers	AF.32	894 037 309 361 584 676	991 215 318 529 672 686	1 093 329 327 699 765 630	1 115 338 333 203 782 135	1 211 008 336 245 874 763
Loans	AF.4	1 642 695	1712068	1 752 924	1835174	1 908 301
Domestic borrowers Foreign borrowers		1 018 210 624 485	1 064 449 647 619	1 091 368 661 556	1 131 540 703 634	1 185 431 722 870
Shares and other equity	AF.51	1 338 354	1 588 333	1 691 868	1 707 399	1 834 843
Domestic issuers Foreign issuers		441 194 897 160	508 271 1 080 062	496 938 1 194 930	474 526 1 232 873	515 585 1 319 258
Units in collective investment schemes	AF.52	525 065	624 558	697 870	690 937	758 783
Insurance and pension schemes	AF.6	816 881	832 931	850 103	876 453	906 085
Non-life insurance technical reserves Life insurance entitlements Pension entitlements	AF.61 AF.62 AF.63	71 593 101 375 643 913	72 771 103 103 657 057	74 245 102 718 673 140	75 209 102 115 699 129	73 759 103 930 728 396
Financial derivatives ¹	AF.7	141 768	71202	90 459	92 180	77 310
Structured products	_	47 838	47 656	43 776	37 641	35 67 1
Other accounts receivable	AF.8	64 99 1	67 058	68 642	67 894	70 826
Total		7 144 622	7 550 326	7 863 991	8 22 1 1 2 6	8 821 980

	ESA code	2008	2009	2010	2011	2012
		1	2	3	4	5
Liabilities						
SDRs	AF.12	_	5312	4737	4735	4613
Currency and deposits	AF.2	1 700 375	1694928	1 679 305	1 980 038	2 250 176
Currency Transferable deposits Other deposits	AF.21 AF.22 AF.29	51 825 598 935 1 049 615	52 679 814 439 827 810	54 262 827 738 797 305	58 561 1 087 779 833 698	64 704 1 355 690 829 782
Debt securities	AF.3	404 774	409 330	495 913	420 516	420 579
Short-term securities Long-term securities	AF.31 AF.32	38 789 365 985	36 963 372 367	119976 375937	28 398 392 118	14 947 405 632
Loans	AF.4	1 420 201	1 483 271	1 545 765	1 592 991	1662724
Shares and other equity	AF.51	1 377 933	1 583 974	1 616 973	1 617 357	1764442
Units in collective investment schemes	AF.52	408 146	495 304	562 460	569 474	632785
Insurance and pension schemes	AF.6	914986	934 129	950 331	980 831	1018113
Non-life insurance technical reserves Life insurance entitlements Pension entitlements	AF.61 AF.62 AF.63	99 819 101 375 713 792	101 968 103 103 729 058	100 510 102 718 747 103	103 011 102 115 775 705	105 710 103 930 808 473
Financial derivatives ¹	AF.7	153 481	75317	99 175	98978	81 225
Structured products	-	0	0	0	0	0
Other accounts payable	AF.8	64991	67 058	68 642	67 894	70826
Total		6 444 887	6748623	7 023 301	7 332 814	7 905 483
Financial net worth	BF.90	699735	801703	840 690	888 312	916497

¹ Until 2003 (cf. SNB website for data), includes only Swiss National Bank and general government items as well as commercial bank counterpart entries corresponding to these items.

15 Total domestic

Financial transactions

In CHF millions ESA sector code: S.1

	ESA code	2008	2009	2010	2011	2012	
		1	2	3	4	5	
Financial assets							
Monetary gold	F.11	_	_	_	_	_	
SDRs	F.12	- 22	5311	- 301	- 44	- 256	
Currency and deposits	F.2	- 226 355	- 70 060	- 17 065	286 108	229 994	
Currency	F.21	3 570	1 101	906	3247	5 0 5 2	
Transferable deposits	F.22	85 446	93 322	18 689	268367	240 299	
In Switzerland		86 139	98720	25 262		194 495	
Abroad		- 693	- 5398	- 6 573		45 804	
Other deposits	F.29	- 315 371	- 164 483	- 36 660 27 195	14 494 11 297	- 15357	
In Switzerland Abroad		- 23 369 - 292 002	- 56 146 - 108 337	- 63 855	3 197	12 952 - 28 309	
Debt securities	F.3						
Loans	F.4	14 549	48 435	67 899	54717	73 522	
Domestic borrowers		32 089	46 2 39	26919	40 172	53 891	
Foreign borrowers		- 17 540	2 196	40 980	14 545	19631	
Shares and other equity	F.51						
Units in collective investment schemes	F.52						
Insurance and pension schemes	F.6	28 5 19	29319	30 848	31512	29 328	
Non-life insurance technical reserves	F.61	2 4 2 9	1178	1 474		- 1 450	
Life insurance entitlements	F.62	- 3 427	1 728	- 385		1815	
Pension entitlements	F.63	29517	26413	29 759	31 151	28 963	
Financial derivatives	F.7						
Structured products	-						
Other accounts receivable	F.8	- 10 360	2 067	1 584	- 748	2 932	
Total							

	ESA code	2008	2009	2010	2011	2012
		1	2	3	4	5
			2	5	4	5
Liabilities						
SDRs	F.12	_	5312	_	_	_
Currency and deposits	F.2	- 185 260	- 2941	47 166	298 044	287 043
Currency	F.21	4973	854	1 583	4 2 9 9	6143
Transferable deposits	F.22	119080	216706	39 209	258916	274355
Other deposits	F.29	- 309 313	- 220 501	6374	34829	6 545
Debt securities	F.3					
Loans	F.4	32 504	52 553	39 944	36981	65 420
Shares and other equity	F.51					
Units in collective investment schemes	F.52					
Insurance and pension schemes	F.6	10 223	27 449	25 058	30 170	30 482
Non-life insurance technical reserves	F.61	- 13 286	2 1 4 9	- 1 458	2 501	2 699
Life insurance entitlements	F.62	-3427	1 728	- 385	- 603	1815
Pension entitlements	F.63	26936	23 572	26 901	28272	25968
Financial derivatives	F.7					
Structured products	-					
Other accounts payable	F.8	- 10360	2 067	1 584	- 748	2932
Total						
Net lending/net borrowing	B.9					

16 Rest of the world

Stocks of financial assets and liabilities

In CHF millions ESA sector code: S.2

	ESA code	2008	2009	2010	2011	2012
		1	2	3	4	5
Financial assets						
SDRs	AF.12	_	5312	4 7 3 7	4735	4 6 1 3
Currency and deposits	AF.2	776 154	726 115	660 494	720 624	779 281
Currency Transferable deposits Other deposits	AF.21 AF.22 AF.29	11 149 195 376 569 629	11 446 311 018 403 651	11 862 300 896 347 736	12 938 334 743 372 943	14 495 408 380 356 406
Debt securities	AF.3	61 502	59 938	88 2 1 1	70814	77 271
Short-term securities Long-term securities	AF.31 AF.32	4 878 56 624	6 100 53 838	39 973 48 238	11 899 58 915	7 884 69 387
Loans	AF.4	401 991	418822	454 397	461 451	477 293
Shares and other equity	AF.51	936 739	1075703	1 120 035	1 142 831	1 248 857
Portfolio investments Participating interests		480 876 455 863	563 032 512 671	551 453 568 582	501 856 640 975	596 231 652 626
Units in collective investment schemes	AF.52	87 200	89770	83 949	82 549	89 709
Insurance and pension schemes	AF.6	98 105	101 198	100 228	104 378	112 028
Non-life insurance technical reserves	AF.61	28 226	29 197	26 265	27802	31 951
Life insurance entitlements Pension entitlements	AF.62 AF.63	0 69 879	0 72 001	0 73 963	0 76576	0 80 077
Financial derivatives ¹	AF.7	117 410	57 282	74 742	78 452	66 797
Structured products	-	0	0	0	0	0
Other accounts receivable	AF.8					
Total		2 479 101	2 534 140	2 586 793	2 665 834	2 855 849

	ESA code	2008	2009	2010	2011	2012
		1	2	3	4	5
Liabilities						
SDRs	AF.12	245	5 5 5 6	4 670	4621	4 2 4 9
Currency and deposits	AF.2	609 65 1	490 054	387 324	422710	434 455
Currency	AF.21	1 428	1972	1 711	1 735	2 201
Transferable deposits Other deposits	AF.22 AF.29	70 779 537 444	66 127 421 955	56 240 329 373	91 560 329 415	137 360 294 894
Debt securities	AF.3	658779	754519	805 854	827 621	926 482
Short-term securities	AF.31	74 103	81 833	40 224	45 486	51719
Long-term securities	AF.32	584676	672 686	765 630	782 135	874763
Loans	AF.4	624 485	647 619	661 556	703 634	722 870
Shares and other equity	AF.51	897 160	1 080 062	1 194 930	1 232 873	1319258
Portfolio investments		186288	246 005	264 737	260 537	316404
Participating interests		710872	834 057	930 193	972 336	1 002 854
Units in collective investment schemes	AF.52	204 119	219024	219 359	204012	215707
Insurance and pension schemes	AF.6					
Financial derivatives ¹	AF.7	105 697	53 167	66 0 26	71654	62 882
Structured products	-	47 838	47 656	43 776	37 641	35671
Other accounts payable	AF.8					
Total		3 147 974	3 297 657	3 383 495	3 504 766	3721574
Financial net worth	BF.90	- 668 873	- 763 517	- 796 702	- 838 932	- 865 725

¹ Until 2003 (cf. SNB website for data), includes only couterpart entries corresponding to the Swiss National Bank and general government items.

16 Rest of the world

Financial transactions

In CHF millions

ESA sector code: S.2

	ESA code	2008	2009	2010	2011	2012	
		1	2	3	4	5	
Financial assets							
SDRs	F.12	_	5312				
Currency and deposits	F.2	- 251 614	- 46 072	- 6 458	58212	75 010	
Currency	F.21	1 389	297	416	1 0 7 6	1 557	
Transferable deposits	F.22	32 941	117 986	13 947	33604	79 860	
Other deposits	F.29	- 285 944	- 164 355	- 20 821	23 532	- 6 407	
Debt securities	F.3						
Loans	F.4	415	6314	13 025	- 3 191	11 529	
Shares and other equity	F.51						
Units in collective investment schemes	F.52						
Insurance and pension schemes	F.6	- 18 296	- 1870	- 5 790	- 1342	1 154	
Non-life insurance technical reserves	F.61	- 15 715	971	- 2 932	1 537	4 1 4 9	
Life insurance entitlements	F.62	0	0	0	0	0	
Pension entitlements	F.63	- 2 581	- 2841	- 2 858	- 2879	- 2 995	
Financial derivatives	F.7						
Structured products	-						
Other accounts receivable	F.8						
Total							

	ESA code	2008	2009	2010	2011	2012
		1	2	3	4	5
Liabilities						
SDRs	F.12	- 22	5311	- 301	- 44	- 256
Currency and deposits	F.2	- 292 709	- 113 191	- 70 689	46276	17961
Currency	F.21	- 14	544	- 261	24	466
Transferable deposits	F.22	- 693	- 5 398	- 6 573	43 055	45804
Other deposits	F.29	- 292 002	- 108 337	- 63 855	3 197	- 28 309
Debt securities	F.3					
Loans	F.4	- 17 540	2 196	40 980	14 545	19631
Shares and other equity	F.51					
Units in collective investment schemes	F.52					
Insurance and pension schemes	F.6					
Financial derivatives	F.7					
Structured products	-					
Other accounts payable	F.8					
Total						
Net lending/net borrowing	B.9					

Notes on the methodology

Page

1	Methodological basis
1.1	Classification of the financial accounts
1.2	Breakdown by sector
1.3	Breakdown by financial instrument
1.4	Balancing items
2	Information on data and methods of estimation
2.1	General
2.2	Changes from the previous year
2.3	Data for the individual sectors
2.4	Estimating currency holdings in the different sectors
2.5	Compilation of liabilities in shares and other equity
2.6	Entry method for structured products
2.7	Statistical sources
3	Additional literature
	1.1 1.2 1.3 1.4 2 2.1 2.2 2.3 2.4 2.5 2.6 2.7

1 Methodological basis

1.1 CLASSIFICATION OF THE FINANCIAL ACCOUNTS

The financial accounts form part of Switzerland's system of national accounts. They are compiled in accordance with the European System of Accounts 2010 (ESA2010), as is the non-financial part of the national accounts, which is published by the Swiss Federal Statistical Office (SFSO). ESA2010 is based on the United Nations' 2008 System of National Accounts, although it focuses more on the circumstances and data requirements in Europe.

Complete financial accounts based on ESA2010 provide information on the stocks of financial assets and liabilities of the different domestic sectors with respect to the domestic economy and the rest of the world, and the stocks of financial assets and liabilities of the rest of the world with respect to Switzerland. They also detail financial transactions as well as capital gains and losses based on stock exchange and exchange rate movements.

Financial assets and liabilities are classified by financial instrument and are valued, in principle, at market prices. Because the financial accounts are a complete system of accounts, each financial asset is matched by a counterpart liability. The sole exception to this is monetary gold, which is only shown as a financial asset under ESA2010.

1.2 BREAKDOWN BY SECTOR

All economic agents (or parts thereof) whose main economic interests are focused primarily in Switzerland are listed within the domestic part of the national accounts, which comprises the following institutional sectors: non-financial corporations, financial corporations, general government, households and non-profit institutions serving households (NPISHs). Households and NPISHs are reported together in the Swiss financial accounts. Another sector highlights the financial relationships between Switzerland and the rest of the world. The sectors are described below (ESA codes in brackets):

Non-financial corporations (S.11)

Corporations and partnerships which provide the market with goods and non-financial services as their principal activity. Non-financial corporations also include public enterprises that sell their products on the market, such as Swiss Federal Railways (SBB/CFF) and Swiss Post. PostFinance was also included in this sector until it was granted a banking licence in 2013, as up until this point it had been a division of Swiss Post and not a legally independent corporation in its own right.

Financial corporations (S.12)

Corporations and partnerships which provide the market with financial services as their principal activity. This includes financial intermediaries and financial auxiliaries. In ESA2010, the financial corporations sector is divided into the following sub-sectors: central bank (S.121), commercial banks (S.122), MMFs (S.123; money market funds), non-MMF investment funds (S.124), other financial intermediaries, except insurance corporations and pension funds (S.125), financial auxiliaries (S.126), captive financial institutions (S.127), insurance corporations (S.128) and pension funds (S.129).

In the Swiss financial accounts, open collective investment schemes subject to the Collective Investments Schemes Act are grouped together in the investment funds sub-sector, without differentiating between MMFs and non-MMF investment funds (S.123+S.124). The other financial intermediaries sub-sector includes captive financial institutions and financial auxiliaries (S.125+S.126+S.127). Important components of this sub-sector are finance and holding companies of foreign groups whose activities in Switzerland are limited to management and treasury operations for the group, both of the Swiss mortgage bond institutions, as well as investment foundations for investment by old-age benefit scheme tax-exempt institutions. Insurance corporations and pension funds are also classified together in one subsector (S.128+S.129). This sub-sector covers those life insurance, non-life insurance and reinsurance companies which are subject to Swiss Financial Market Supervisory Authority (FINMA) oversight, as well as the Swiss Accident Insurance Fund (Suva), health insurance companies as well as the autonomous and partially autonomous pension funds.

General government (S.13)

Institutional units that provide the general public with nonmarket services and are financed by compulsory payments or are primarily engaged in redistributing income or national wealth, as well as social security funds. The general government sector is subdivided into four sub-sectors comprising central government (Swiss Confederation) (S.1311), cantons (S.1312), municipalities (S.1313) and social security funds (S.1314). The central government sub-sector includes not only the Swiss Federal Administration, but also the Swiss Alcohol Board, the Swiss Federal Institutes of Technology (ETH Zurich/EPFL), and a number of other Swiss federal institutions which are not subject to market competition. The Swiss social security funds comprise old age and survivors' insurance fund (AHV/AVS), disability insurance (IV/AI), the fund for loss of earned income (EO/APG), unemployment insurance (ALV/AC) and maternity insurance in the canton of Geneva.

Private households and NPISHs (S.14 and S.15)

Individuals in their function as consumers (employed, economically inactive and retired persons, as well as students and children) and self-employed persons. Non-profit institutions serving households (NPISHs) are also covered by this sector. These non-market producers include, for example, relief organisations, churches, trade unions, political parties and recreational clubs.

Rest of the world (S.2)

Incorporating all foreign institutions and individuals effecting financial transactions with Switzerland or having financial claims against or liabilities towards Switzerland. Financial assets and liabilities are classified from the perspective of the foreign units.

COMMENTS ON THE DEMARCATION BETWEEN THE DOMESTIC PART OF THE ACCOUNTS AND THE REST OF THE WORLD

It should be noted that, in the Swiss financial accounts, all foreign branches and subsidiaries of international Swiss companies are allocated to the rest of the world.

For commercial banks, this means that the portfolio of securities stated in the financial accounts is considerably smaller than the total commercial and financial holdings of Switzerland's banking groups. It should also be noted that a significant proportion of the collective investment schemes sold in Switzerland form part of investment funds which, although they belong to Swiss banking groups, are domiciled in Luxembourg. If, for instance, a domestic household invests in a Luxembourg fund holding Swiss-issued shares, the 'collective investment schemes' financial instrument will show domestic claims against the rest of the world (liabilities on the part of the rest of the world), while the 'shares' financial instrument will show claims on the part of the rest of the world against Switzerland. Units in investment funds held by the rest of the world, that have been issued by funds domiciled in the rest of the world, do not appear in the financial accounts.

1.3 BREAKDOWN BY FINANCIAL INSTRUMENT

The financial accounts divide up the financial assets and liabilities into different financial instruments. The division is based primarily on liquidity, negotiability and legal characteristics. The financial accounts use a broad definition of the terms financial assets and liabilities; these include not only direct relationships between creditors and debtors, but also shares and other participating interests.

The individual financial instruments are described in greater detail below (the ESA code is given in brackets).

Monetary gold and special drawing rights (AF.1)

This category comprises the gold that is held by the monetary authorities as part of reserve assets and the special drawing rights (SDRs) created by the International Monetary Fund (IMF). Both categories should be recorded at market price. Monetary gold is the only financial asset with no counterpart liability.

Currency and deposits (AF.2)

This category includes notes and coins in both the national currency and foreign currencies, transferable deposits and other deposits. The latter cannot be used to make payments and cannot be converted into a means of payment without significant restrictions or penalties. These holdings are stated at nominal value.

Debt securities (AF.3)

This category covers bonds and debentures in the form of certificated and uncertificated securities which can be traded in secondary markets, but do not grant the holder any ownership rights in the institute issuing them. These securities are classified on the basis of their original maturity as either short-term debt securities (one year or less), or long-term debt securities (more than one year). Debt securities are valued at market price.

Structured products are classified under debt securities in ESA2010. In the Swiss financial accounts, some structured products are recorded in an individual category, which is described below.

Loans (AF.4)

This category includes interest-bearing loans not evidenced by documents (excluding trade credits). The distinction between loans and deposits is that, contrary to deposits, loans are generally initiated by the borrower (debtor). Financial assets and liabilities from interbank business are listed entirely under deposits. The nominal values are to be recorded in the financial accounts.

Equity and units in collective investment schemes (AF.5)

In economic terms, this category represents ownership rights, which generally entitle the holders to a share in the profits and to a share in the net assets in the event of liquidation. It comprises two sub-categories, shares and other equity (AF.51) as well as units in collective investment schemes (AF.52). The first category includes quoted and unquoted shares (including shares in investment companies), dotation capital of non-resident affiliates, shares in limited companies, capital invested in general and incorporated partnerships, as well as cooperatives. Units in collective investment schemes (A.52) comprise retail funds (open to the public) and units in collective investment schemes for qualified investors, such as units in investment foundations for investment by old-age benefit scheme tax-exempt institutions and units in special internal bank assets.

Shares and collective investment schemes should be recorded at their market prices. Where no such prices exist. they should be estimated. Other equity should generally be valued according to specific methods, for instance, using equity or nominal value. Due to the nature of the data available, the Swiss valuation of participating interests deviates from the principles enshrined in ESA2010. Figures for participating interests abroad are taken from direct investment statistics and therefore correspond to subsidiaries' equity capital (including reserves). Participating interests in Switzerland held by banks are stated at book value as entered in bank balance sheets. Participating interests held by central government are valued in a number of different ways. The figure stated for Swisscom is its market value; the figures stated for other significant participating interests such as the Ruag technology group, SBB/CFF and Swiss Post, are the equity capital in each case (including reserves); for other participating interests the amount stated is the book value, as entered in the Swiss Confederation's financial statements.

Insurance and pension schemes (AF.6)

This category covers the provisions of insurance and pension funds against future claims from policyholders and beneficiaries. It is divided into the following sub-categories: non-life insurance technical reserves (AF.61), comprising insurance prepayments and reserves for outstanding claims; life insurance entitlements (AF.62); pension entitlements (AF.63); and claims of pension funds on pension managers (AF.64). The calculation is made according to actuarial criteria.

Financial derivatives (AF.7)

This category is made up of derivatives, which are tied to a financial or non-financial asset or to an index and are used for trading financial risks as such on the financial markets, as well as employee stock options. Financial derivatives and employee stock options should be recorded at their relevant market prices or at the amount required to buy out or offset the contract.

Structured products (-)

In ESA2010, structured products are classified under debt securities. In the Swiss financial accounts, however, a separate category covers the structured products which are listed in the Swiss Derivative Map published by the Swiss Structured Products Association (SVSP). These structured products, which are very widespread in Switzerland, contain standardised debt certificates that combine the properties of two or more financial instruments, thus forming a new investment product (participation products, yield enhancement products (asset-backed securities, collateralised debt obligations and similar products). Structured financing purpose or risk transfer is of central importance, are recorded under debt securities in the Swiss financial accounts, but not under this category.

Other accounts receivable/payable (AF.8)

This category consists of financial assets and liabilities which are created in cases where there is a time lag between a transaction and the corresponding payment. These include trade credits and payment obligations such as taxes, social contributions, dividends, rents and also wages and salaries. Financial assets and liabilities are entered at nominal value.

1.4 BALANCING ITEMS

Financial net worth (BF.90)

The financial net worth figure corresponds to the stock of financial assets less the liabilities. When interpreting the financial net worth figure for corporations, it should be borne in mind that share capital (valued at market prices) is always counted under liabilities in the financial accounts.

Net lending/net borrowing (B.9)

The figure for net lending/net borrowing corresponds to the sum of transactions under financial assets less the sum of transactions under liabilities. Theoretically, the figure for net lending/net borrowing stated in the financial accounts should correspond to the equivalent figure stated in the national accounts drawn up by the SFSO. In the national accounts, the net lending/net borrowing figure is derived from the difference between savings and investment. In practice, however, the two net lending/net borrowing figures diverge due to differing source data and certain gaps in the data.

2 Information on data and methods of estimation

2.1 GENERAL

THE FINANCIAL ACCOUNTS AS A SYNTHESIS OF DATA

The financial accounts represent a synthesis of data, with the necessary statistics being drawn from a number of different sources. These statistics primarily serve other purposes and in many cases are compiled according to different principles. Globally speaking, almost no statistical data are collected specifically for the financial accounts, with the result that the data need to be reworked before they can be used for this purpose.

The most important statistical sources for the Swiss financial accounts are banking statistics (bank balance sheets and securities survey statistics), insurance statistics and pension fund statistics, direct investment statistics, statistics on corporations' foreign assets and liabilities, statistics on public finances and financial market statistics.

Four different types of data source are used in the compilation of the financial accounts. The first source type - sector statistics - provides information on the financial assets and liabilities of the surveyed sectors (direct data). A prime example of this are bank balance sheets which cover all financial assets and liabilities of commercial banks in Switzerland. Cross-sector statistics, as the second type of source, allow conclusions to be drawn regarding several sectors not directly surveyed (indirect data). A key source within this category are the securities survey statistics. A third source type are statistics which also reveal the party with respect to which claims or liabilities are still outstanding (counterparty information). An example of this is the sectoral classification of bank balance sheets. The advantage of this information is that it can be used to compile the counterparties' financial assets and liabilities. All bank assets can be recorded as a liability in the corresponding borrower sector and every liability represents an asset in the creditor sector. This type of information is particularly important for sectors with no direct sources. The fourth method of calculating certain figures for individual sectors involves making use of the identities applicable in the financial accounts. For each financial instrument, for

instance, total claims against domestic borrowers must be equal to total domestic sector liabilities. This rule is used in particular when calculating liabilities in the form of debt securities as well as equity.

EVALUATING THE AVAILABILITY OF DATA

The available statistics for the different sectors, and those covering cross-sector activities and counterparty information do not provide equally good coverage of all of the data requirements for the Swiss financial accounts. The coverage is good as regards the financial relationships between the various sectors and banks in Switzerland, as well as corporations' financial relationships with the rest of the world. However, a major gap arises in the Swiss financial accounts because neither holding company participating interests in subsidiaries in Switzerland nor domestic intragroup loans can be reported due to a lack of statistical sources. An additional data gap exists with respect to the shares of small and medium-sized companies, which means that corporations' liabilities and financial assets held by households are underestimated. Furthermore, no data are available for corporations' trade credits.

EXTENT OF CONSOLIDATION

ESA2010 distinguishes between consolidated and unconsolidated data for the financial accounts. In a sector, unconsolidated data contain financial assets and liabilities with respect to counterparties both inside and outside the sector, while consolidated data only contain financial assets and liabilities with respect to counterparties outside the sector. The differentiation between consolidated and unconsolidated data is relevant for the non-financial corporations, financial corporations and general government sectors. Within the households sector, there are no significant financial assets and liabilities. By definition, the rest of the world sector in the financial accounts contains only financial assets and liabilities of the rest of the world with respect to domestic counterparties.

In the Swiss financial accounts, statistics for nonfinancial and financial corporations are made up of a mixture of consolidated and unconsolidated data, mainly due to the available statistical sources. In the case of non-financial corporations, the character of the statistics is closer to that of consolidated data since there are no data on the domestic participating interests of holding companies or on domestic intragroup loans. For financial corporations, by contrast, the character of the statistics is closer to that of unconsolidated data, since deposits and loans both include financial assets and liabilities between commercial banks, financial assets and liabilities between commercial banks and the Swiss National Bank, and financial assets and liabilities between commercial banks and the other sub-sectors in the financial corporations sector. Statistics for the general government sector are made up of unconsolidated data.

TIMELINESS OF THE DATA

At present, data for year T are published in the *Swiss Financial Accounts* report in November of the year T+2. This long delay is due to the fact that a considerable period of time elapses before either the source data from pension fund statistics or the data for the cantons and municipalities, which are derived from the statistics for Swiss public finances, become available. From November 2016, it is planned to extrapolate these statistical sources using estimates, thereby making it possible to publish year T data in the *Swiss Financial Accounts* issued in November of the year T+1.

REVISION PROCEDURE

In principle, data revisions are possible in any issue of the *Swiss Financial Accounts* as a result of revisions to statistical sources, new statistical sources or improvements in evaluation methods. The data are generally revised for the entire period.

2.2 CHANGES FROM THE PREVIOUS YEAR

The changes this year are more extensive than in other years. The main reason for this is that, for the first time, ESA2010 provides the methodological basis for the Swiss financial accounts. The change from ESA95 to ESA2010 also provided the opportunity to make a number of other changes that are not directly related to the new statistical standard.

NEW INVESTMENT FUNDS SUB-SECTOR WITHIN THE FINANCIAL CORPORATIONS SECTOR

In ESA2010, the financial corporations sector contains more subdivisions than in ESA95. Therefore, data for a new investment funds subsector have been included for the first time. This sub-sector comprises the open collective investment schemes subject to the Collective Investments Schemes Act. The institutions included in the new sub-sector have been transferred from the other financial intermediaries sub-sector; its definition is therefore narrower than it was before.

NEW APPROACH TO THE CALCULATION OF PENSION ENTITLEMENTS

ESA2010 contains more guidance than ESA95 on the treatment of occupational pension schemes for which both the employee and pension manager (employer) each carry part of the investment risk, as is the case in Switzerland. Under ESA2010, pension entitlements contain only life insurance company reserves for occupational pensions, as well as pension capital and technical provisions of pension funds. Until now, they had also comprised equalisation reserves and underfunding of pension funds. For 2012, the effect of the changeover was minimal. The new time series is considerably smoother than the previous one, however.

NEW ENTRY PROCEDURE FOR SPECIAL DRAWING RIGHTS (SDRS)

The SDRs created by the IMF previously appeared only as a financial asset of the Swiss National Bank sector. In line with ESA2010, a liability on the part of the rest of the world will now be reported as a counterpart entry to this SNB financial asset. Furthermore, the SDRs allocated to Switzerland in 2009 are now entered as a liability of the SNB and a financial asset held by the rest of the world.

NEW TERMS FOR FINANCIAL INSTRUMENTS

Considerable changes have been made in financial instrument terminology in the area of insurance. Formerly called insurance technical reserves, the position (AF.6) was made up of net equity in life insurance reserves and pension fund reserves (AF.61) and prepayments of insurance premiums and reserves for outstanding claims (AF. 62). It has now been renamed insurance and pension schemes (AF.6), and comprises non-life insurance technical reserves (AF.61), life insurance entitlements (AF.62) and pension entitlements (AF.63).

NEW ESA CODES FOR SEVERAL SUB-SECTORS AND FINANCIAL INSTRUMENTS

The ESA codes in the tables now correspond to ESA2010. As a result, there have been code changes for a number of sub-sectors in the financial corporations sector (other financial institutions as well as the insurance corporations and pension funds sub-sectors), for a number of financial instruments (debt securities, financial derivatives and the other accounts receivable/payable), and for the financial instruments insurance and pension funds sub-positions.

DATA REVISIONS IN THE GENERAL GOVERNMENT SECTOR

The data for central government, cantons, municipalities and social security funds have been revised as part of a harmonisation with the Federal Finance Administration's (FFA) government financial statistics. Under the liabilities of central government, funds granted by PostFinance have been re-entered as loans instead of deposits. Furthermore, the military insurance technical reserves have been transferred from the other accounts payable financial instrument to the insurance and pension schemes financial instrument. Under liabilities of cantons and municipalities, transfers have been made from the loans to the other accounts payable financial instrument. These changes had no major impact on total assets and liabilities of the general government sector.

In order to comply with ESA2010, liabilities of cantons and municipalities towards public sector pension funds with a state guarantee have been revalued. As a result of this change, total liabilities of the general government sector are somewhat higher than previously.

FURTHER DATA REVISIONS

Data gaps have been closed in medium-term bankissued notes in the households sector and in money market instruments in the insurance corporations sector, which in both cases led to somewhat higher financial assets in the debt securities financial instrument. In contrast, elimination of a double count resulted in somewhat lower financial assets in the debt securities financial instrument for nonfinancial corporations.

The transfer of PostFinance funds granted to the Confederation from deposits to loans – already mentioned previously – had an impact on nonfinancial corporations' financial assets. Furthermore, non-financial corporations' loans now also include loans by PostFinance to cantons and municipalities.

The liabilities of non-financial corporations under debt securities and loans are somewhat higher than previously. This can be attributed to the filling of data gaps and modifications in harmonising the financial assets and liabilities.

NEW COUNTERPART ENTRIES CORRESPONDING TO OTHER ACCOUNTS RECEIVABLE/PAYABLE IN THE GENERAL GOVERNMENT SECTOR

The other accounts receivable/payable financial instrument for households and non-financial corporations still only reports counterpart entries corresponding to positions in the general government sector. As a result of the changes to the data for the general government sector already mentioned, however, these counterpart entries have had to be modified. The new counterpart entries are described in section 2.3.

2.3 DATA FOR THE INDIVIDUAL SECTORS

As previously explained, different statistical sources are used in the compilation of the financial accounts. Given that availability of data varies from one sector to the next, the following gives a detailed description of the methods used.

NON-FINANCIAL CORPORATIONS (S.11)

Data for the non-financial corporations sector are taken from cross-sector statistics and counterparty information. With the exception of figures for cash held by Swiss Post, loans by PostFinance and the PostFinance postal accounts, there are no direct data on the financial assets and liabilities of non-financial corporations.

Stocks of financial assets

Currency (AF.21)

Cash held by Swiss Post as per its annual report. Cash held by other non-financial corporations in Swiss francs, as per SNB estimate (cf. section 2.4).

Transferable deposits (AF.22)

Transferable deposits with commercial banks in Switzerland, as per sectoral classification of bank balance sheets. Transferable deposits with PostFinance, as per SNB estimate.

Other deposits (AF.29)

Other deposits with commercial banks in Switzerland and fiduciary investments abroad, as per sectoral classification of bank balance sheets. Other deposits with PostFinance, as per SNB estimate.

Short-term debt securities (AF.31)

Money market instruments of domestic and foreign issuers held in custody accounts at bank offices in Switzerland, as per securities survey statistics. Money market instruments of foreign issuers not held in custody accounts at domestic bank offices, as per surveys on the balance of payments and the international investment position (data as of 2008).

Long-term debt securities (AF.32)

Medium-term bank-issued notes and bonds of domestic and foreign issuers held in custody accounts at bank offices in Switzerland, as per securities survey statistics. Bonds of foreign issuers not held in custody accounts at domestic bank offices, as per surveys on the balance of payments and the international investment position.

Loans (AF.4)

Loans made by PostFinance to the Confederation, cantons and municipalities, as per its annual report. Loans to associates and third parties abroad, as per surveys on the balance of payments and the international investment position.

Shares and other equity (AF.51)

Portfolio investment: Shares and participation certificates of domestic and foreign issuers held in custody accounts at bank offices in Switzerland, as per securities survey statistics. Equity securities of foreign issuers not held in custody accounts at domestic bank offices, as per surveys on the balance of payments and the international investment position.

Participating interests: Participating interests abroad, as per surveys on the balance of payments and the international investment position.

Units in collective investment schemes (AF.52)

Units in collective investment schemes of domestic and foreign issuers held in custody accounts at bank offices in Switzerland, as per securities survey statistics.

Insurance and pension schemes (AF.6)

Non-life insurance technical reserves. The compilation of this position is outlined in the insurance corporations and pension funds sub-sector (S.128+S.129), under stocks of liabilities.

Structured products (-)

Structured products of domestic and foreign issuers held in custody accounts at bank offices in Switzerland, as per securities survey statistics (data as of 2005).

Other accounts receivable (AF.8)

Counterpart entries corresponding to positions in the general government sector: Net liabilities of the general government sector, less the positions entered under households and NPISHs.

Stocks of liabilities

Transferable deposits (AF.22)

Transferable deposits with PostFinance (postal accounts), as per the Swiss Post annual report.

Other deposits (AF.29)

Other PostFinance liabilities (Deposito accounts, investment accounts, time deposits), as per the Swiss Post annual report.

Short-term debt securities (AF.31) and long-term debt securities (AF.32)

Non-financial corporation liabilities from short and long-term debt securities are recorded as a residual value. The calculation takes as its point of departure the fact that, in the financial accounts, the sum of all short-term or all long-term debt securities issued by domestic borrowers and held by the different sectors is identical to the sum of securities issued by domestic borrowers. Less the securities issued by financial corporations and general government leaves a remainder which is considered a liability of non-financial corporations.

Loans (AF.4)

Loans by commercial banks in Switzerland, as per sectoral classification of bank balance sheets. Loans from associates and third parties abroad, as per surveys on the balance of payments and the international investment position.

Shares and other equity (AF.51)

The compilation of this item is explained in section 2.5.

Financial transactions

On the financial assets side, transactions are generally estimated using changes in stocks. Capital gains and losses resulting from share price and exchange rate movements are taken into account. Transaction data for participations abroad and loans to associates abroad are taken from the surveys on the balance of payments and the international investment position. On the liabilities side, transactions in long-term debt securities and in portfolio investment in the form of shares are calculated using SNB capital market statistics. Transaction data for foreign participations in corporations in Switzerland and for loans from associates abroad are taken from the surveys on the balance of payments and the international investment position. Transactions in other loans and in deposits with PostFinance are calculated using changes in stocks.

FINANCIAL CORPORATIONS (S.12)

In principle, the financial assets and liabilities of financial corporations correspond to the sum of the financial assets and liabilities of the sub-sectors. The liabilities in the form of shares and other equity are the only exception – given the availability of data, they can only be estimated for the sector as a whole (cf. section 2.5).

SWISS NATIONAL BANK (S.121)

All Swiss National Bank (SNB) financial assets and liabilities are recorded in this sub-sector. The stabilisation fund, which was founded in 2008, is consolidated with the SNB up to the point in 2013 when it was sold. The figures on stocks of financial assets and liabilities are taken from the *Annual Report* and entered in the relevant categories, in some cases with the aid of additional data from the SNB's central accounting unit. Transactions are calculated on the basis of changes in stocks, SNB internal turnover data and the SNB's income statement.

Swiss National Bank equity capital

The SNB is a special-statute joint-stock company listed on the stock exchange. Under the National Bank Act, if a distributable profit is available, the amount of the dividend may not exceed 6% of the SNB's nominal equity capital of CHF 25 million. Irrespective of share ownership, central government and the cantons are entitled to the remaining net profit. Consequently, the market value of the shares quoted on SIX Swiss Exchange reflects the heavily restricted property rights of the shareholders. Equity capital also includes the distribution reserve, the annual result and provisions for reserve assets.

Based on the National Bank Act, the distribution reserve and the annual result represent a share on the part of central government (one-third) and the cantons (two-thirds) in the SNB's equity capital. ESA2010 makes no explicit mention of how provisions for reserve assets are to be handled in the financial accounts. However, this is outlined in the Eurostat *Manual on Government Deficit and Debt*, according to which provisions for reserve assets are to be viewed as public wealth (represented by general government in the national accounts). In Switzerland, however, it is not clear to which sub-sector of government the provisions for reserve assets should be allocated (central government, cantons, municipalities or social security funds). In the financial accounts, the provisions for reserve assets are treated in the same manner as the distribution reserve and the annual result, i.e. as a share on the part of the central government (one-third) and the cantons (two-thirds) in the SNB's equity capital.

For the calculation of transactions on equity capital, the SNB's distributions to central government and the cantons are divided into property income and capital repayments. According to the Eurostat Manual on Government Deficit and Debt, the relationship between the distributions and the result of the SNB is relevant for the manner in which they are recorded in the accounts. If the distribution is smaller than the SNB's year-earlier result (not including capital gains and losses), the total amount is stated outside the financial accounts as property income of central government and the cantons. However, if the distribution is higher than the SNB's year-earlier result, the amount of the result is stated as property income. The amount exceeding the result is regarded as a capital repayment and entered in the financial accounts as a financial transaction.

COMMERCIAL BANKS (S.122)

The balance sheets of bank offices in Switzerland form the key source of data for commercial banks' financial assets and liabilities. Other data are used for certain items.

Stocks of financial assets

Currency (AF.21)

Cash denominated in Swiss francs and other currencies, as per bank balance sheets.

Transferable deposits (AF.22)

Transferable deposits with the SNB, as per the SNB *Annual Report.* Transferable deposits with other institutions, as per bank balance sheets.

Other deposits (AF.29)

Claims against the SNB (excluding transferable assets), as per the SNB *Annual Report*. Claims against domestic and foreign commercial banks (including mortgage claims), as per bank balance sheets.

Short-term debt securities (AF.31)

Money market instruments of domestic and foreign issuers, as per bank balance sheets.

Long-term debt securities (AF.32)

Bonds of domestic and foreign issuers in securities trading portfolios and financial investments, as per bank balance sheets.

Loans (AF.4)

Claims against customers (including mortgage claims), as per bank balance sheets.

Shares and other equity (AF.51)

Portfolio investment: Shares of domestic and foreign issuers in securities trading portfolios and financial investments, as per bank balance sheets.

Participating interests: Participating interests in Switzerland, as per bank balance sheets. Participating interests abroad, as per direct investment statistics.

Units in collective investment schemes (AF.52)

Units in collective investment schemes of domestic and foreign issuers in securities trading portfolios and financial investments, as per bank balance sheets.

Financial derivatives (AF.7)

Positive replacement values, as per bank balance sheets (data as of 2004). Until 2003, includes only counterpart values corresponding to the Swiss National Bank and general government sectors.

Stocks of liabilities

Transferable deposits (AF.22)

Liabilities towards the SNB, as per the SNB *Annual Report*. Liabilities towards commercial banks and resident and non-resident customers, as per bank balance sheets.

Other deposits (AF.29)

Liabilities towards the SNB, as per the SNB *Annual Report*. Liabilities towards commercial banks (including mortgages) and resident and non-resident customers, as per bank balance sheets.

Short-term debt securities (AF.31)

Liabilities from money market instruments, as per bank balance sheets.

Long-term debt securities (AF.32)

Medium-term bank-issued notes and bonds, as per bank balance sheets. SIX Swiss Exchange data used for market value adjustments to bonds.

Loans (AF.4)

Loans by the SNB, as per the SNB *Annual Report*. Loans by mortgage bond institutions and central issuing houses, as per bank balance sheets.

Financial derivatives (AF.7)

Negative replacement values, as per bank balance sheets (data as of 2004). Until 2003, includes only counterpart values corresponding to the Swiss National Bank and general government sectors.

Structured products (-)

For this item, the entry method for issuers is described in section 2.6.

Financial transactions

Commercial bank transactions (deposits and loans) are estimated using changes in stocks. For foreign currency-denominated items, capital gains and losses resulting from exchange rate movements are also taken into account.

INVESTMENT FUNDS (S.123+S.124)

Information on the financial assets and liabilities of investment funds is taken from the collective capital investment statistics.

Stocks of financial assets

Transferable deposits (AF.22)

Transferable deposits with commercial banks in Switzerland and abroad, as per collective capital investment statistics.

Other deposits (AF.29)

Other deposits with commercial banks in Switzerland and abroad (including fiduciary deposits), as per collective capital investment statistics.

Short-term debt securities (AF.31)

Money market instruments of domestic and foreign issuers, as per collective capital investment statistics.

Long-term debt securities (AF.32)

Bonds of domestic and foreign issuers, as per collective capital investment statistics.

Shares and other equity (AF.51)

Shares and other equity securities of domestic and foreign issuers, as per collective capital investment statistics.

Units in collective investment schemes (AF.52)

Units in other collective investment schemes of domestic and foreign issuers, as per collective capital investment statistics.

Stocks of liabilities

Loans (AF.4)

Liabilities towards banks, as per collective capital investment statistics.

Units in collective investment schemes (AF.52) Net fund assets, as per collective capital investment statistics.

Financial transactions

Investment fund transactions (deposits and loans) are estimated using changes in stocks.

OTHER FINANCIAL INTERMEDIARIES (S.125+S.126+S.127)

Most of the information on the financial assets and liabilities of other financial intermediaries is taken from cross-sector sources and from counterparty information.

Stocks of financial assets

Transferable deposits (AF.22)

Transferable deposits with commercial banks in Switzerland, as per sectoral classification of bank balance sheets and PostFinance, as per SNB estimate.

Other deposits (AF.29)

Other deposits with commercial banks in Switzerland, as per sectoral classification of bank balance sheets and PostFinance, as per SNB estimate. Other deposits abroad: Fiduciary investments by other financial intermediaries, as per sectoral classification of bank balance sheets.

Short-term debt securities (AF.31)

Money market instruments of domestic and foreign issuers held in custody accounts at bank offices in Switzerland, as per securities survey statistics. Money market instruments of foreign issuers not held in custody accounts at domestic bank offices, as per surveys on the balance of payments and the international investment position (data as of 2008).

Long-term debt securities (AF.32)

Medium-term bank-issued notes and bonds of domestic and foreign issuers held in custody accounts at bank offices in Switzerland, as per securities survey statistics. Bonds of foreign issuers not held in custody accounts at domestic bank offices, as per surveys on the balance of payments and the international investment position.

Loans (AF.4)

Loans to banks by mortgage bond institutions and central issuing houses, as per bank balance sheets. Non-bank claims against households, arising out of consumer loans (including financial leasing), as per the annual report of the centre for credit information (ZEK; data as of 2005; until 2004, only automobile leasing as per the annual report of the Swiss Leasing Association (SLV/ASSL)). Claims against cantons and municipalities, as per data for the general government sector. Loans to associates and third parties in the rest of the world, as per surveys on the balance of payments and the international investment position.

Shares and other equity (AF.51)

Portfolio investment: Shares and participation certificates of domestic and foreign issuers held in custody accounts at bank offices in Switzerland, as per securities survey statistics. Equity securities of foreign issuers not held in custody accounts at domestic bank offices, as per surveys on the balance of payments and the international investment position.

Participating interests: Participating interests abroad, as per surveys on the balance of payments and the international investment position.

Units in collective investment schemes (AF.52)

Units in collective investment schemes of domestic and foreign issuers held in custody accounts at bank offices in Switzerland, as per securities survey statistics.

Structured products (-)

Structured products of domestic and foreign issuers held in custody accounts at bank offices in Switzerland, as per securities survey statistics (data as of 2005).

Stocks of liabilities

Transferable deposits (AF.22)

Commercial bank balances at clearing houses, as per bank balance sheets.

Long-term debt securities (AF.32)

Bonds of mortgage bond institutions, as per banking statistics. SIX Swiss Exchange data used for market value adjustments. Bonds issued abroad, as per surveys on the balance of payments and the international investment position.

Loans (AF.4)

Loans by commercial banks in Switzerland, as per sectoral classification of bank balance sheets. Loans by associates and third parties abroad, as per surveys on the balance of payments and the international investment position.

Units in collective investment schemes (AF.52)

Total claims of all sectors in the form of units in collective investment schemes of domestic issuers less liabilities from units in collective investment schemes in the investment funds sector.

Financial transactions

Other financial intermediaries' transactions (deposits and loans) are estimated using changes in stocks. For foreign currency-denominated items, capital gains and losses resulting from exchange rate movements are also taken into account.

INSURANCE CORPORATIONS AND PENSION FUNDS (S.128+S.129)

Data on the financial assets and liabilities of insurance corporations are taken from cross-sector sources and from counterparty information, supplemented by data from the FINMA insurance statistics and the balance sheets of Suva and health insurance companies.

The SFSO pension fund statistics are the major statistical source for pension funds. Until 2004, these statistics were compiled for even years only, so that estimates were required for the odd years until 2003. As of 2005, the surveys have been conducted annually.

Stocks of financial assets

Transferable deposits (AF.22)

Transferable deposits with commercial banks in Switzerland, as per sectoral classification of bank balance sheets. Transferable deposits with PostFinance, as per SNB estimate.

Other deposits (AF.29)

Other deposits with commercial banks in Switzerland and fiduciary investments abroad, as per sectoral classification of bank balance sheets. Other deposits with PostFinance, as per SNB estimate.

Short-term debt securities (AF.31)

Money market instruments of domestic and foreign issuers held in custody accounts at bank offices in Switzerland, as per securities survey statistics. Money market instruments of foreign issuers not held in custody accounts at domestic bank offices, as per surveys on the balance of payments and the international investment position (data as of 2005).

Long-term debt securities (AF.32)

Insurance corporation investments: Medium-term bankissued notes and bonds of domestic and foreign issuers held in custody accounts at bank offices in Switzerland, as per securities survey statistics. Long-term securities of foreign issuers not held in custody accounts at domestic bank offices, as per surveys on the balance of payments and the international investment position. Investments by Suva in long-term securities of domestic and foreign issuers, as per the Suva annual report.

Pension fund investments: Direct investments in bonds and medium-term bank-issued notes of domestic and foreign issuers, as per pension fund statistics.

Loans (AF.4)

Domestic borrowers: Insurance corporation mortgage claims, as per insurance statistics. Pension fund mortgage claims, as per pension fund statistics. Pension fund claims against central government, as per data for the general government sector.

Foreign borrowers: Loans by insurance corporations to entities abroad, as per surveys on the balance of payments and the international investment position.

Shares and other equity (AF.51)

Portfolio investment by insurance corporations: Shares and participation certificates of domestic and foreign issuers held in custody accounts at bank offices in Switzerland, as per securities survey statistics. Shares of foreign issuers not held in custody accounts at domestic bank offices, as per surveys on the balance of payments and the international investment position. Investments by Suva in equity securities of domestic and foreign issuers, as per the Suva annual report.

Portfolio investment by pension funds: Direct holdings of domestic and foreign shares and participation certificates, as per pension fund statistics.

Insurance corporation participating interests: Participating interests abroad, as per surveys on the balance of payments and the international investment position.

Units in collective investment schemes (AF.52)

Insurance corporation holdings of units in collective investment schemes held in custody accounts at bank offices in Switzerland, as per securities survey statistics. Collective (indirect) investments by pension funds, as per pension fund statistics.

Insurance and pension schemes (AF.6)

Counterpart entries corresponding to the general government sector's liabilities towards public sector pension funds with a state guarantee, as per data for the general government sector.

Structured products (-)

Structured products of domestic and foreign issuers held in custody accounts at bank offices in Switzerland, as per securities survey statistics (data as of 2005).

Stocks of liabilities

Long-term debt securities (AF.32)

Insurance corporation bonds quoted on SIX Swiss Exchange, as per SIX Swiss Exchange data. Insurance corporation bonds issued abroad, as per surveys on the balance of payments and the international investment position.

Loans (AF.4)

Loans by commercial banks in Switzerland, as per sectoral classification of bank balance sheets. Loans from entities abroad, as per surveys on the balance of payments and the international investment position.

Non-life insurance technical reserves (AF.61)

Insurance prepayments and reserves for outstanding claims arising from direct non-life Swiss insurance business, as per insurance statistics. Insurance technical reserves from reinsurance business abroad, as per surveys on the balance of payments and the international investment position. Insurance technical reserves for Suva and health insurance companies, as per their balance sheets.

On the financial assets side, all claims against Suva and health insurance companies are shown as financial assets held by households (S.14). Non-life insurance reserves as published in the annual insurance statistics are divided up on the basis of the premiums and benefits in 2002 (households 75%, non-financial corporations 25%; the shares of the remaining sectors are minimal and are therefore not taken into account). Provisions relating to business with the rest of the world are equivalent to financial assets for the rest of the world.

Life insurance entitlements (AF.62)

Insurance technical reserves for individual life insurance and unit-linked life insurance, as per insurance statistics.

On the financial assets side, this entire position is shown as a financial asset in the households sector (S.14).

Pension entitlements (AF.63)

Life insurance: reserves for occupational pension plans, as per insurance statistics. Pension funds, data as of 2004: pension capital and technical reserves, as per pension fund statistics. Pension funds, data until 2003: Retrospective calculation by the SNB based on the tied and untied capital position in the pension fund statistics.

On the financial assets side, pension entitlements are divided up between households (S.14) and the rest of the world (S.2) on the basis of the premiums and benefits attributable to these two sectors in 2002. This gives a ratio of 90% to 10% (households to the rest of the world).

Financial transactions

Transactions on deposits and loans of insurance corporations and pension funds are estimated using changes in stocks. For foreign currency-denominated positions, capital gains and losses resulting from exchange rate movements are also taken into account. Transactions relating to non-life insurance technical reserves (F.61) and life insurance entitlements (F.62) are calculated on the basis of changes in stocks. The main element in transactions relating to pension entitlements (F.63) is the adjustment for the change in pension entitlements position (ESA code D.8) from the SFSO's national accounts. These transactions also include vested benefit deposits less vested benefits paid out and advance payments to finance a principal home property, as per pension fund statistics.

GENERAL GOVERNMENT (S.13)

Data for the general government sector are drawn up by the SFSO in collaboration with the Federal Finance Administration (FFA).

Central government (S.1311), cantons (S.1312) and municipalities (S.1313)

The information on central government, cantons and municipalities is mainly derived from the Swiss Confederation financial statements and the FFA's statistics on cantonal and municipal finances.

For further information on the position entitled share in SNB equity capital, see the explanatory notes on the Swiss National Bank sub-sector (S.121).

The insurance and pension schemes (AF.6) position mainly comprises liabilities of the central government from military insurance as well as liabilities of cantons and municipalities towards public sector pension funds with a state guarantee. The data for liabilities towards pension funds with a state guarantee are taken from calculations by the SFSO.

Social security funds (S.1314)

The compensation fund annual reports for the Old Age and Survivors' Insurance Fund (AHV/AVS), disability insurance (IV/AI) and loss of earned income (EO/APG), as well as data from SECO on the compensation fund for unemployment insurance (ALV/AC) are the major statistical sources for this sub-sector.

Note on the correlation with the FFA's financial statistics for public authorities

In 2010, the government financial statistics published by the FFA were completely revised and have since included statistics drawn up according to national statistical standards as well as data compiled in accordance with the IMF Government Finance Statistics Manual (GFSM 2001). The GFSM 2001 is largely consistent with the ESA2010, which is the methodological basis for the Swiss financial accounts and the non-financial part of the national accounts. Consistency across both manuals means that differences between the FFA's financial statistics and the financial accounts can be eliminated. Work aimed at harmonising the data for the general government sector in the Swiss financial accounts and the FFA's financial statistics is in progress but not yet completed.

HOUSEHOLDS AND NPISHS (S.14+S.15)

The stocks of financial assets and liabilities of households and non-profit institutions serving households (NPISHs) are derived from cross-sector sources and from counterparty information. No direct data are available for this sector.

Stocks of financial assets

Currency (AF.21)

Cash denominated in Swiss francs, as per SNB estimate (cf. section 2.4).

Transferable deposits (AF.22)

Transferable deposits with commercial banks in Switzerland, as per sectoral classification of bank balance sheets. Transferable deposits with PostFinance, as per SNB estimate.

Other deposits (AF.29)

Other deposits with commercial banks in Switzerland and fiduciary investments abroad, as per sectoral classification of bank balance sheets. Other deposits with PostFinance, as per SNB estimate.

Short-term debt securities (AF.31)

Money market instruments of domestic and foreign issuers held in custody accounts at bank offices in Switzerland, as per securities survey statistics.

Long-term debt securities (AF.32)

Medium-term bank-issued notes and bonds of domestic and foreign issuers held in custody accounts at bank offices in Switzerland, as per securities survey statistics. Medium-term bank-issued notes not included in the securities survey statistics, as per SNB estimates.

Shares and other equity (AF.51)

Shares and participation certificates of domestic and foreign issuers held in custody accounts at bank offices in Switzerland, as per securities survey statistics.

Units in collective investment schemes (AF.52)

Units in collective investment schemes of domestic and foreign issuers held in custody accounts at bank offices in Switzerland, as per securities survey statistics.

Insurance and pension schemes (AF.6)

Non-life insurance technical reserves, life insurance entitlements and pension entitlements. The compilation of this position is outlined in the insurance corporations and pension funds sub-sector (S.128+S.129), under stocks of liabilities.

Structured products (-)

Structured products of domestic and foreign issuers held in custody accounts at bank offices in Switzerland, as per securities survey statistics (data as of 2005).

Stocks of liabilities

Loans (AF.4)

Loans by commercial banks in Switzerland, as per bank balance sheets (including financial leasing). Mortgages issued by insurance corporations, as per insurance statistics. Mortgages issued by pension funds, as per pension fund statistics. Consumer loans by non-banks (including financial leasing), as per ZEK annual report (data as of 2005). Until 2004, only automobile leasing, as per SLV/ASSL annual report.

Other accounts payable (AF.8)

Counterpart entries corresponding to positions in the general government sector: 80% of fiscal financial assets of the cantons and municipalities less 20% of the central government reserves for claims on withholding tax.

Financial transactions

Transactions of households are generally estimated using the changes in stocks. For securities (debt securities, shares, collective investment schemes, structured products), capital gains and losses from share price and exchange rate movements are taken into account. The compilation of the transactions in insurance technical reserves (F.6) is outlined in the insurance corporations and pension funds subsector (S.128+S.129).

REST OF THE WORLD (S.2)

The rest of the world does not qualify as a sector in the true sense of the word, since it only includes financial assets and liabilities with respect to the domestic sectors. Consequently, the financial assets of the rest of the world correspond to domestic liabilities towards the rest of the world, while the liabilities of the rest of the world correspond to domestic claims against the rest of the world. Since the domestic sectors include a classification by domestic and foreign financial assets, the statistical sources for the liabilities of the rest of the world are not listed here. Readers are referred to the commentary section on the appropriate domestic sector.

Stocks of financial assets

SDRs (AF.12)

Counterpart entries to Swiss National Bank sector financial liabilities.

Currency (AF.21)

Cash denominated in Swiss francs, as per SNB estimate (cf. section 2.4).

Transferable deposits (AF.22)

Transferable deposits with the SNB, as per the SNB *Annual Report.* Transferable deposits with commercial banks in Switzerland, as per bank balance sheets.

Other deposits (AF.29)

Other deposits with the SNB, as per the SNB *Annual Report*. Other deposits with commercial banks in Switzerland, as per bank balance sheets.

Short-term debt securities (AF.31)

Money market instruments of domestic issuers held in custody accounts at bank offices in Switzerland, as per securities survey statistics.

Long-term debt securities (AF.32)

Medium-term bank-issued notes and bonds of domestic issuers held in custody accounts at bank offices in Switzerland, as per securities survey statistics. Bonds of domestic issuers not held in custody accounts at domestic bank offices, as per surveys on the balance of payments and the international investment position.

Loans (AF.4)

Loans to domestic corporations, as per surveys on the balance of payments and the international investment position.

Shares and other equity (AF.51)

Portfolio investment: Shares and participation certificates of domestic issuers held in custody accounts at bank offices in Switzerland, as per securities survey statistics.

Participating interests: Direct investments in Switzerland, as per surveys on the balance of payments and the international investment position.

Units in collective investment schemes (AF.52)

Units in collective investment schemes of domestic issuers held in custody accounts at bank offices in Switzerland, as per securities survey statistics.

Insurance and pension schemes (AF.6)

The compilation of this position is outlined in the insurance corporations and pension funds sub-sector (S.128+S.129), under the appropriate category.

Financial derivatives (AF.7)

Positive replacement values with respect to commercial banks in Switzerland, as per bank balance sheets (data as of 2004). Until 2003, includes only counterpart values corresponding to the Swiss National Bank and general government sectors.

Structured products (-)

Structured products of domestic issuers held in custody accounts at bank offices in Switzerland, as per securities survey statistics (data as of 2005).

Financial transactions

Transactions on deposits and loans are estimated using changes in stocks. For foreign currencydenominated positions, capital gains and losses resulting from exchange rate movements are also taken into account. The calculation method for transactions on insurance technical reserves (F.6) is described in the notes on the insurance corporations and pension funds sub-sector (S.128+S.129).

2.4 ESTIMATING CURRENCY HOLDINGS IN THE DIFFERENT SECTORS

Figures for SNB, commercial bank and general government currency holdings are based on balance sheet data. The figures on non-financial corporation, household and rest of the world currency holdings are estimates. In order to obtain these estimates, the first step is to divide the figure for banknotes and coins in circulation into a transactions element and a hoarding element. This division is based on internal SNB data on the issue and recovery of banknotes. In a second step, the transaction and hoarding stocks are allocated to the different sectors.

Beginning with transaction stocks, 10% of the total is allocated to non-financial corporations, excluding Swiss Post. Although it is part of the non-financial corporations sector, Swiss Post is handled separately because figures on its currency holdings are available. Currency held by commercial banks and general government, as well as coins held by the SNB, is also treated as part of transaction stocks. The remaining portion of transaction stocks (about 60%) is allocated to households.

Hoarding stocks are allocated to households and the rest of the world. It is generally assumed that the share held by the rest of the world is considerable, but there are no indicators that could be used to quantify this share. Consequently, 50% of hoarding stocks are allocated to households and 50% to the rest of the world.

2.5 COMPILATION OF LIABILITIES IN SHARES AND OTHER EQUITY

In view of the statistical material available, the breakdown of domestic sector liabilities in the form of shares and other equity (AF.51) can only be estimated for financial corporations and non-financial corporations. Classification under the individual subsectors for financial corporations is impossible at present because there is no information on the sectors to which the issuers of portfolio investments belong. The estimation process takes as its point of departure the fact that, in the financial accounts, total financial assets in the form of domestic shares and other equity (AF.51) must be equal to total securities issued. The classification of portfolio investment by financial corporation or non-financial corporation is then based on the relative shares of these two sectors in the market capitalisation of SIX Swiss Exchange. In order to obtain a figure for total liabilities in the form of shares and other equity (AF.51), participating interests in corporations in Switzerland held by domestic and foreign agents are added to portfolio investment. For participating interests, the sectors to which the issuers belong is known.

2.6 ENTRY METHOD FOR STRUCTURED PRODUCTS

Data on structured products held by investors (financial assets) are derived from securities survey statistics. Structured products issued by domestic banks (liabilities) are recorded in the bank balance sheets. However, they do not constitute a separate category. It is currently not possible to identify structured products. Yet, it is widely known that only very few structured products are issued in Switzerland due to the fact that they are subject to withholding tax. At present, they are disregarded in the financial accounts. For technical reasons, it is assumed that all structured products are issued abroad.

2.7 STATISTICAL SOURCES

The most important statistical sources for the financial accounts are listed below. For further details, reference should be made to the source in question.

SWISS NATIONAL BANK ANNUAL REPORT

The SNB *Annual Report* contains an accountability report for the Federal Assembly and a financial report with detailed financial statements. It is the major statistical source for financial assets and liabilities of the Swiss National Bank sub-sector (S.121).

The SNB *Annual Report* is available online at www.snb.ch, *Publications, Annual report*.

BANKING STATISTICS

The banking statistics contain data which the SNB collects from banks in order to fulfil its statutory mandate. All banks holding a licence issued by FINMA are obliged to report data. Data on financial assets and liabilities of commercial banks' (S.122) are derived from their detailed bank balance sheets. Banking statistics also provide data that can be used for other sectors: the sectoral classification of bank balance sheets and the information on security holdings in custody accounts (securities survey statistics). Consequently, banking statistics represent a major statistical source for all sectors in the financial accounts.

Further information on banking statistics is available from the SNB publications, *Banks in Switzerland*, *Monthly Statistical Bulletin* and *Monthly Bulletin of Banking Statistics*, which are available online at www.snb.ch, *Statistics*, *Statistical publications*.

COLLECTIVE CAPITAL INVESTMENT STATISTICS

Swiss investment fund managers and Swiss companies for collective investment provide the SNB with quarterly reports on asset holdings and the changes in these assets. Data from the collective capital investment statistics are of major importance in the compilation of financial assets and liabilities for the investment fund sub-sector (S.123+S.124). These data are published in the *Monthly Statistical Bulletin*, which is available online at www.snb.ch, *Statistics*, *Statistical publications*.

CAPITAL MARKET STATISTICS

Capital market statistics relate to capital market borrowing in the form of Swiss franc bonds and domestic shares quoted on SIX Swiss Exchange. The financial accounts use data from these statistics to calculate transactions in liabilities arising from corporations' long-term debt securities and shares. Information on capital market borrowing can be found in the *Monthly Statistical Bulletin*, which is available online at www.snb.ch, *Statistics, Statistical publications*.

BALANCE OF PAYMENTS AND INTERNATIONAL INVESTMENT POSITION

The balance of payments contains a synthesis of all economic transactions between Switzerland and the rest of the world. The current account records the exchange of goods and services, factor income and current transfers, while the financial account covers financial transactions, including direct investment. The international investment statistics present foreign assets and foreign liabilities, as well as Switzerland's net international investment position. This information is required in order to show the cross-border financial relationships of the domestic (sub-)sectors.

The Swiss Balance of Payments, Switzerland's International Investment Position and Direct Investment are available online at www.snb.ch, Statistics, Statistical publications.

INSURANCE STATISTICS

This data source provides comprehensive information on the business activities of life and non-life insurance corporations as well as reinsurance corporations supervised by FINMA. For the financial accounts, the data on insurance technical reserves, representing the claims of insured persons, are of major importance. Further information is available in the *Report on the insurance market*, which is available online at www.finma.ch, Institutions, Insurers, Insurance market data.

STATISTICS ON COMPULSORY HEALTH INSURANCE

These statistics from the Federal Office of Public Health (FOPH) provide comprehensive information about the health insurers recognised by central government. *Statistical Data on Health and Accident Insurance*, the FOPH publication, focuses on the area of obligatory health insurance laid down in the Federal Act on Health Insurance. This source completes the data for the insurance corporation and pension fund sub-sector (S.128+S.129).

Statistical Data on Health and Accident Insurance is available online at www.bag.admin.ch, Topics, Health insurance, Statistics.

PENSION FUND STATISTICS

The Swiss Federal Statistical Office's (SFSO) pension fund statistics record the level of occupational pension coverage in Switzerland and review developments in this field. They survey all pension funds under private and public law that provide cover for the financial consequences of old age, death and invalidity.

Further information may be obtained from the SFSO publication, *Die berufliche Vorsorge in der Schweiz* (German) or *La prévoyance professionnelle en Suisse* (French), which is available online at www.bfs.admin.ch, *Aktuell, Publikationen* (German) or www.bfs.admin.ch, *Actualités, Publications* (French).

STATISTICS ON PUBLIC FINANCE

The Federal Finance Administration's statistics on public finance include financial reporting on the central government, cantons, municipalities and social security funds in accordance with national and international statistical standards.

The publication, *Switzerland's Financial Statistics*, is available online at www.efv.admin.ch, *Topics*, *Financial statistics*.

SWISS CONFEDERATION'S FINANCIAL STATEMENTS

The Swiss Confederation's financial statements published by the Federal Finance Administration include the financial account, the income statement and the balance sheet. This report is the major statistical source for the central government subsector (S.1311). The Swiss Confederation's financial statements are are available online at www.efv.admin.ch, *Documentation*, *Financial reporting*, *State financial statements*.

ANNUAL REPORT OF THE COMPENSATION FUND FOR THE AHV/AVS, THE IV/AI AND THE EO/APG

The annual report comprises the annual balance sheets and the income statements of the Old Age and Survivors' Insurance Fund (AHV/AVS), the disability insurance (IV/AI) and the fund for loss of earned income (EO/APG). It is the major statistical source for the social security funds sub-sector (S.1314).

The annual report of the compensation fund for the AHV/AVS, the IV/AI and the EO/APG is available online in German, French and Italian at www.ahvfonds.ch, *Annual reports*. A summary of the report is also available in English.

ANNUAL REPORT OF THE CENTRAL OFFICE FOR CREDIT INFORMATION

In accordance with the Federal Act on Consumer Credit, the central office for credit information (ZEK) keeps a register of all consumer loans. It publishes annual figures on the volume of outstanding liabilities arising from consumer loans and leasing contracts.

The annual report is available online at www.zek.ch, *Publikationen, Jahresbericht* (in German).

ANNUAL REPORT OF THE SWISS LEASING ASSOCIATION

The Swiss Leasing Association (SLV/ASSL) publishes annual results of a member survey on the leasing business in Switzerland.

For further information, readers may consult the SLV/ASSL annual report, *Geschäftsbericht* (German) or *Rapport annuel* (French), which is available online at www.leasingverband.ch, *SLV*, *Geschäftsberichte SLV* (German) or www.assocleasing.ch, *ASSL*, *Rapports annuels ASSL* (French).

3 Additional literature

European Commission, International Monetary Fund, Organisation for Economic Cooperation and Development, United Nations, World Bank. *System of National Accounts 2008*. New York, 2009. Available on the internet:

http://unstats.un.org/unsd/nationalaccount/docs/SNA2008.pdf

European Commission (Eurostat). *European System of Accounts. ESA2010*. Luxembourg: Office for Official Publications of the European Communities, 2013. Available on the internet: http://epp.eurostat.ec.europa.eu/cache/ITY_OFFPUB/KS-02-13-269/EN/KS-02-13-269-EN.PDF

European Commission (Eurostat). *Manual on Government Deficit and Debt. Implementation of ESA 2010.* 2014 edition. Luxembourg: Publications Office of the European Union, 2014. Available on the internet: *http://epp.eurostat.ec.europa.eu/cache/ITY_OFFPUB/KS-GQ-14-010/EN/KS-GQ-14-010-EN.PDF*

Meier, Ruth and Reich, Utz-Peter. Von Gütern und Geld, Kreisläufen und Konten: Eine Einführung in die Volkswirtschaftliche Gesamtrechnung der Schweiz. Berne: Haupt, 2001.

Lequiller, François and Blakes, Derek. *Understanding national accounts*. 2nd edition. Paris: Organisation for Economic Cooperation and Development, 2014.

Published by

Swiss National Bank Statistics P.O. Box, CH-8022 Zurich Telephone +41 44 631 31 11

Further information fin@snb.ch

Languages German, French and English

Design Interbrand Ltd, Zurich

Printed by Neidhart+Schön AG, Zurich

Date of publication November 2014

ISSN 1662-0925 (printed version) ISSN 1662-095X (online version)

Accessing SNB publications

Swiss National Bank publications are available at www.snb.ch, *Publications*.

Publication dates are listed at www.snb.ch, *Media, Time schedule.*

Many of the publications are available in printed form, either as single copies or in subscription, from: Swiss National Bank, Library P.O. Box, CH-8022 Zurich Telephone +41 44 631 32 84 Fax +41 44 631 81 14 E-mail: library@snb.ch



Copyright ©

The Swiss National Bank (SNB) respects all third-party rights, in particular rights relating to works protected by copyright (information or data, wordings and depictions, to the extent that these are of an individual character).

SNB publications containing a reference to a copyright (© Swiss National Bank/SNB, Zurich/year, or similar) may, under copyright law, only be used (reproduced, used via the internet, etc.) for non-commercial purposes and provided that the source is mentioned.

Their use for commercial purposes is only permitted with the prior express consent of the SNB.

General information and data published without reference to a copyright may be used without mentioning the source.

To the extent that the information and data clearly derive from outside sources, the users of such information and data are obliged to respect any existing copyrights and to obtain the right of use from the relevant outside source themselves.

Limitation of liability

The SNB accepts no responsibility for any information it provides. Under no circumstances will it accept any liability for losses or damage which may result from the use of such information. This limitation of liability applies, in particular, to the topicality, accuracy, validity and availability of the information.

© Swiss National Bank, Zurich/Berne 2014

SCHWEIZERISCHE NATIONALBANK BANQUE NATIONALE SUISSE BANCA NAZIONALE SVIZZERA BANCA NAZIUNALA SVIZRA SWISS NATIONAL BANK